UNITED STATES SECURITIES AND EXCHANGE COMMISSION

Washington, D.C. 20549

_	\sim	\mathbf{r}	TA //	$\mathbf{\alpha}$	T 7
H	<i>(</i> 1	ĸ	M	X.	_ K
Ι''	\ ,	17	1 7 1	()-	-12

CURRENT REPORT
Pursuant to Section 13 or 15(d)
of the Securities Exchange Act of 1934

Date of Report (Date of Earliest Event Reported): June 14, 2019

Blueprint Medicines Corporation

(Exact name of registrant as specified in its charter)

Delaware (State or other jurisdiction of incorporation)

001-37359 (Commission File Number) 26-3632015 (I.R.S. Employer Identification No.)

45 Sidney Street Cambridge, Massachusetts (Address of principal executive offices)

02139 (Zip Code)

Registrant's telephone number, including area code: (617) 374-7580

(Former name or former address, if changed since last report)

Check the appropriate box below if the Form 8-K filing is intended to simultaneously satisfy the filing obligation of the registrant under any of the following provisions:

- o Written communications pursuant to Rule 425 under the Securities Act (17 CFR 230.425)
- o Soliciting material pursuant to Rule 14a-12 under the Exchange Act (17 CFR 240.14a-12)
- o Pre-commencement communications pursuant to Rule 14d-2(b) under the Exchange Act (17 CFR 240.14d-2(b))
- o Pre-commencement communications pursuant to Rule 13e-4(c) under the Exchange Act (17 CFR 240.13e-4(c))

Indicate by check mark whether the registrant is an emerging growth company as defined in Rule 405 of the Securities Act of 1933 (§230.405 of this chapter) or Rule 12b-2 of the Securities Exchange Act of 1934 (§240.12b-2 of this chapter).

Emerging growth company \Box

If an emerging growth company, indicate by check mark if the registrant has elected not to use the extended transition period for complying with any new or revised financial accounting standards provided pursuant to Section 13(a) of the Exchange Act. \Box

Securities registered pursuant to Section 12(b) of the Exchange Act:

Title of each class	Trading symbol(s)	Name of each exchange on which registered
Common stock, par value \$0.001 per share	BPMC	Nasdaq Global Select Market

Item 7.01 Regulation FD Disclosure.

On June 14, 2019, Blueprint Medicines Corporation (the "Company") issued a press release announcing the submission of a new drug application ("NDA") to the U.S. Food and Drug Administration ("FDA") for avapritinib for the treatment of adult patients with PDGFRA Exon 18 mutant gastrointestinal stromal tumors ("GIST"), regardless of prior therapy, and fourth-line GIST. The Company has requested priority review for the application, which, if granted, could result in a six-month review process. The FDA has a 60-day filing review period to determine whether the NDA is complete and acceptable for filing. A copy of the press release is furnished as Exhibit 99.1 to this Current Report on Form 8-K.

On June 15, 2019, the Company announced updated data from its Phase 1 EXPLORER clinical trial evaluating avapritinib for the treatment of patients with advanced systemic mastocytosis ("SM"). The data were presented on Saturday, June 15, 2019 in an oral presentation at the 24th Congress of the European Hematology Association ("EHA Annual Meeting") in Amsterdam, The Netherlands. A copy of the press release is furnished as Exhibit 99.2 to this Current Report on Form 8-K, and a copy of the presentation is furnished as Exhibit 99.3 to this Current Report on Form 8-K.

On June 17, 2019, the Company will host an investor call and live webcast to discuss the updated data from its Phase 1 EXPLORER clinical trial, which were presented at the EHA Annual Meeting, and its NDA submission to the FDA for avapritinib for the treatment of adult patients with PDGFRA Exon 18 mutant GIST, regardless of prior therapy, and fourth-line GIST. A copy of the presentation from the investor call is furnished as Exhibit 99.4 to this Current Report on Form 8-K.

The information in Item 7.01 of this Current Report on Form 8-K, including Exhibits 99.1, 99.2, 99.3 and 99.4, is intended to be furnished and shall not be deemed "filed" for purposes of Section 18 of the Securities Exchange Act of 1934, as amended (the "Exchange Act"), or otherwise subject to the liabilities of that section, nor shall it be deemed incorporated by reference in any filing under the Securities Act of 1933, as amended, or the Exchange Act, except as expressly set forth by specific reference in such filing.

Item 9.01 Financial Statements and Exhibits.

(d) Exhibits.

Exhibit No.	Description
99.1	Press release issued by Blueprint Medicines Corporation on June 14, 2019
99.2	Press release issued by Blueprint Medicines Corporation on June 15, 2019
99.3	Presentation by Blueprint Medicines Corporation at the EHA Annual Meeting on June 15, 2019
99.4	Presentation by Blueprint Medicines Corporation at investor call on June 17, 2019

SIGNATURES

Pursuant to the requirements of the Securities Exchange Act of 1934, the registrant has duly caused this report to be signed on its behalf by the undersigned hereunto duly authorized.

BLUEPRINT MEDICINES CORPORATION

Date: June 17, 2019

By: \(\s/ \) Tracey L.

McCain

Tracey L. McCain Chief Legal Officer



Blueprint Medicines Submits New Drug Application to U.S. Food and Drug Administration for Avapritinib for the Treatment of PDGFRA Exon 18 Mutant GIST and Fourth-Line GIST

CAMBRIDGE, Mass., June 14, 2019 – Blueprint Medicines Corporation (NASDAQ: BPMC), a precision therapy company focused on genomically defined cancers, rare diseases and cancer immunotherapy, today announced it has submitted a New Drug Application (NDA) to the U.S. Food and Drug Administration (FDA) for avapritinib for the treatment of adult patients with PDGFRA Exon 18 mutant gastrointestinal stromal tumors (GIST), regardless of prior therapy, and fourth-line GIST. Currently, no effective therapy exists for either population. Avapritinib is an investigational, potent and highly selective KIT and PDGFRA inhibitor for patients with advanced GIST.

Avapritinib has received Breakthrough Therapy Designation from the FDA for the treatment of patients with unresectable or metastatic GIST harboring the PDGFR α D842V mutation, as well as Fast Track Designations for the treatment of patients with GIST harboring a PDGFR α D842V mutation regardless of prior therapy, and patients with GIST who have progressed following treatment with imatinib and a second tyrosine kinase inhibitor.

Blueprint Medicines has requested priority review for the application, which, if granted, could result in a six-month review process. The FDA has a 60-day filing review period to determine whether the NDA is complete and acceptable for filing.

"There is an important need for new treatment options that offer durable responses for PDGFRA Exon 18 mutant and fourth-line GIST patients," said Andy Boral, M.D., Ph.D., Chief Medical Officer at Blueprint Medicines. "By targeting the underlying molecular drivers of GIST, avapritinib has the potential to help these patients realize the benefits of precision therapy. We plan to work closely with the FDA to bring avapritinib to appropriate GIST patients as quickly as possible."

About GIST

GIST is a sarcoma, or tumor of bone or connective tissue, of the gastrointestinal (GI) tract. Tumors arise from cells in the wall of the GI tract and occur most often in the stomach or small intestine. Most patients are diagnosed between the ages of 50 to 80, and diagnosis is typically triggered by GI bleeding, incidental findings during surgery or imaging and, in rare cases, tumor rupture or GI obstruction.

Most GIST cases are caused by a spectrum of clinically relevant mutations that force the KIT or PDGFRA protein kinases into an increasingly active state. Because currently available therapies primarily bind to the inactive protein conformations, certain primary and secondary mutations typically lead to treatment resistance and disease progression.

In unresectable or metastatic GIST, clinical benefits from existing treatments can vary by mutation type. Mutational testing is critical to tailor therapy to the underlying disease driver and is recommended in expert guidelines. Currently, there are no approved therapies for patients with KIT-driven GIST whose disease progresses beyond imatinib, sunitinib and regorafenib. In patients with metastatic PDGFR α D842V-driven GIST, progression occurs in a median of approximately three to four months with available therapy.

About Avapritinib

Avapritinib is an investigational, oral precision therapy that selectively and potently inhibits KIT and PDGFRA mutant kinases. It is a type 1 inhibitor designed to target the active kinase conformation; all oncogenic kinases signal via this conformation. Avapritinib has demonstrated broad inhibition of KIT and PDGFRA mutations associated with GIST, including potent activity against activation loop mutations that are associated with resistance to currently approved therapies.

Blueprint Medicines is initially developing avapritinib for the treatment of advanced GIST, advanced systemic mastocytosis (SM), and indolent and smoldering SM. The FDA has granted Breakthrough Therapy Designation to avapritinib for two indications: one for the treatment of unresectable or metastatic GIST harboring the PDGFR α D842V mutation and one for the treatment of advanced SM, including the subtypes of aggressive SM, SM with an associated hematologic neoplasm and mast cell leukemia.

Blueprint Medicines has an exclusive collaboration and license agreement with CStone Pharmaceuticals for the development and commercialization of avapritinib and certain other drug candidates in Mainland China, Hong Kong, Macau and Taiwan. Blueprint Medicines retains development and commercial rights for avapritinib in the rest of the world.

About Blueprint Medicines

Blueprint Medicines is a precision therapy company striving to improve human health. With a focus on genomically defined cancers, rare diseases and cancer immunotherapy, we are developing transformational medicines rooted in our leading expertise in protein kinases, which are proven drivers of disease. Our uniquely targeted, scalable approach empowers the rapid design and development of new treatments and increases the likelihood of clinical success. We are currently advancing four investigational medicines in clinical development, along with multiple research programs. For more information, visit www.BlueprintMedicines.com and follow us on Twitter (@BlueprintMeds) and LinkedIn.

Cautionary Note Regarding Forward-Looking Statements

This press release contains forward-looking statements within the meaning of the Private Securities Litigation Reform Act of 1995, as amended, including, without limitation, statements regarding the potential benefits of avapritinib in treating patients with GIST; plans, timelines and expectations for interactions with the FDA; plans, timelines and expectations for the commercialization of avapritinib for the treatment of GIST, if approved by the FDA; and Blueprint Medicines' strategy, goals and anticipated milestones, business plans and focus. The words "may," "will," "could," "would," "should," "expect," "plan," "anticipate," "intend," "believe," "estimate," "predict," "project," "potential," "continue," "target" and similar expressions are intended to identify forward-looking statements, although not all forward-looking statements contain these identifying words. Any forward-looking statements in this press release are based on management's current expectations and beliefs and are subject to a number of risks, uncertainties and important factors that may cause actual events or results to differ materially from those expressed or implied by any forward-looking statements contained in this press release, including, without limitation, risks and uncertainties related to the delay of any current or planned clinical trials or the development of Blueprint Medicines' drug candidates, including avapritinib, BLU-667, BLU-554 and BLU-782; Blueprint Medicines' advancement of multiple early-stage efforts; Blueprint

Medicines' ability to successfully demonstrate the safety and efficacy of its drug candidates and gain approval of its drug candidates on a timely basis, if at all; the preclinical and clinical results for Blueprint Medicines' drug candidates, which may not support further development of such drug candidates; actions of regulatory agencies, which may affect the initiation, timing and progress of clinical trials; Blueprint Medicines' ability to develop and commercialize companion diagnostic tests for its current and future drug candidates; and the success of Blueprint Medicines' current and future collaborations, including its cancer immunotherapy collaboration with F. Hoffmann-La Roche Ltd and Hoffmann-La Roche Inc. and its collaboration with CStone Pharmaceuticals. These and other risks and uncertainties are described in greater detail in the section entitled "Risk Factors" in Blueprint Medicines' Quarterly Report on Form 10-Q for the period ended March 31, 2019, as filed with the Securities and Exchange Commission (SEC) on May 9, 2019, and any other filings that Blueprint Medicines has made or may make with the SEC in the future. Any forward-looking statements contained in this press release represent Blueprint Medicines' views only as of the date hereof and should not be relied upon as representing its views as of any subsequent date. Except as required by law, Blueprint Medicines explicitly disclaims any obligation to update any forward-looking statements.

Investor Relations Contact

Kristin Hodous 617-714-6674 ir@blueprintmedicines.com

Media Relations Contact

Andrew Law 617-844-8205 media@blueprintmedicines.com



Blueprint Medicines Presents Updated EXPLORER Trial Data for Avapritinib in Patients with Systemic Mastocytosis at 24th EHA Congress

-- Confirmed 77% ORR per central review in advanced SM --

- -- Consistent and profound improvements on measures of mast cell burden across all disease subtypes, including in 15 indolent and smoldering SM patients --
 - -- Median overall survival not reached with ongoing treatment durations up to 34 months --
 - -- Updated data support plans to submit NDA to FDA in advanced SM in first quarter of 2020 --
 - -- Blueprint Medicines to host investor conference call and webcast on Monday, June 17, 2019 at 8:30 a.m. ET --

CAMBRIDGE, Mass., June 15, 2019 – Blueprint Medicines Corporation (NASDAQ: BPMC), a precision therapy company focused on genomically defined cancers, rare diseases and cancer immunotherapy, today announced updated data from the ongoing, registration-enabling EXPLORER trial of avapritinib in patients with systemic mastocytosis (SM). The updated data showed a confirmed overall response rate (ORR) of 77 percent in advanced SM patients, as assessed by a central review committee of SM clinical experts. In addition, the data showed durable clinical activity across advanced, smoldering and indolent forms of SM, with patients on therapy up to 34 months and responses continuing to deepen over time. Avapritinib was generally well-tolerated, with most adverse events (AEs) reported by investigators as Grade 1 or 2. The results are being presented today in an oral presentation at the 24th Congress of the European Hematology Association (EHA) in Amsterdam, The Netherlands.

These updated data from the EXPLORER trial support Blueprint Medicines' plans to submit a New Drug Application (NDA) to the U.S. Food and Drug Administration (FDA) for avapritinib for the treatment of advanced SM in the first quarter of 2020, subject to continued discussions with the FDA regarding the data required to support an NDA submission. Avapritinib has received FDA Breakthrough Therapy Designation for the treatment of patients with advanced SM, including the subtypes of aggressive SM (ASM), SM with an associated hematologic neoplasm (SM-AHN) and mast cell leukemia (MCL).

"I believe that potently and selectively targeting KIT D816V, the disease driver in nearly all systemic mastocytosis patients, represents a promising therapeutic approach," said Dr. Deepti Radia, a hematologist and an investigator on the EXPLORER trial. "These new data showed avapritinib led to profound reductions of objective mast cell burden and durable clinical responses across a broad patient population. In advanced systemic mastocytosis, I am particularly encouraged by the strong activity shown in patients with especially poor survival rates, such as those with mast cell leukemia or high-risk genotypes. These data further reinforce the broad potential of avapritinib to address important medical needs across the spectrum of the disease."

"These results highlight the promise of avapritinib, a potent and selective KIT D816V inhibitor, to be an important disease-modifying treatment in patients with systemic mastocytosis," said Andy Boral, M.D., Ph.D., Chief Medical Officer at Blueprint Medicines. "The updated data, including high confirmed

response rates per central review, support our plans to submit a New Drug Application for advanced systemic mastocytosis in the first quarter of 2020. Avapritinib had strong activity in patients with indolent or smoldering systemic mastocytosis as well, providing further confidence in our approach for our ongoing registration-enabling PIONEER trial. By selectively targeting the common driver across all forms of systemic mastocytosis, avapritinib has the potential to address the spectrum of disease manifestations that significantly affect patients with different subtypes."

Highlights from EHA Presentation of EXPLORER Trial Data

As of the data cutoff date of January 2, 2019, 69 patients were treated with avapritinib in the Phase 1 EXPLORER clinical trial, including seven patients with ASM, 37 patients with SM-AHN, nine patients with MCL, 15 patients with indolent or smoldering SM, and one patient without SM who had chronic myelomonocytic leukemia. Diagnoses were centrally reviewed by a committee of SM experts following an initial assessment by local investigators. Forty-two patients (61 percent) had a prior treatment, including 15 patients (22 percent) who had previously received the multi-kinase inhibitor midostaurin.

Clinical Activity Data

Thirty-nine patients with advanced SM (three ASM, 28 SM-AHN, eight MCL) were evaluable for response by the modified IWG-MRT-ECNM criteria, a rigorous method for assessing clinical response in advanced SM patients with regulatory precedent in the U.S. and Europe. Confirmation of response was defined as a response duration of at least 12 weeks. Evaluable patients generally had more advanced disease at baseline than the overall trial population.

In evaluable patients across all doses studied, the confirmed ORR was 77 percent. Nine patients had complete remission with a full or partial recovery of peripheral blood counts (CR/CRh; 23 percent), 18 patients had partial remission (46 percent) and three patients had clinical improvement (8 percent). No patients had progressive disease as the initial response. In addition, the 12-month duration of response (DOR) rate was 74 percent, and 49 patients (71 percent) remained on treatment with durations up to nearly three years (34 months).

Across all enrolled patients, the median overall survival (OS) was not reached. The estimated 24-month OS rate was 78 percent in all advanced SM patients: 100 percent in ASM patients, 70 percent in SM-AHN patients and 88 percent in MCL patients.

Avapritinib demonstrated strong clinical activity in patients with SRSF2, ASXL1 and/or RUNX1 (S/A/R) mutation positive genotypes, who historically have particularly poor prognoses. In 22 evaluable patients with S/A/R genotypes, the confirmed ORR was 73 percent and five patients had a CR/CRh (23 percent).

Nearly all patients had significant declines on objective measures of mast cell burden. Across all patients evaluable on these measures, 100 percent had a \geq 50 percent decline in serum tryptase, 93 percent had a \geq 50 percent reduction in bone marrow mast cells, 84 percent had palpable spleens become non-palpable, and 88 percent had a \geq 50 percent reduction in KIT D816V mutation allele fraction.

Clinical Activity Data – Indolent or Smoldering SM

Avapritinib showed strong clinical activity in patients with indolent or smoldering SM. Nearly all patients had ≥50 percent reductions in serum tryptase, bone marrow mast cells and KIT D816V mutation allele

fraction. In addition, improvements on these measures were deep and rapid. Thirteen of 15 evaluable patients had normalized serum tryptase levels, and 12 of 13 evaluable patients had complete clearance of mast cell aggregates from the bone marrow. All indolent and smoldering SM patients achieved a \geq 50 percent reduction in serum tryptase by the first post-baseline assessment.

Safety Data

Avapritinib was generally well-tolerated with most AEs reported by investigators as Grade 1 or 2. Across all grades, the most common non-hematologic treatment-emergent AEs (regardless of relationship to avapritinib) reported by investigators (>15 percent) were periorbital edema, diarrhea, nausea, fatigue, peripheral edema, vomiting, cognitive effects, hair color changes, arthralgia, abdominal pain, dizziness, decreased appetite, pruritis, constipation and dysgeusia. The most common hematologic treatment-emergent AEs reported by investigators (>10 percent) were anemia, thrombocytopenia and neutropenia. In addition, intracranial bleeding occurred in six patients with pre-existing thrombocytopenia, a known risk factor for intracranial bleeding, and one patient who had a life-threatening fall prior to intracranial bleeding. Five of these patients resumed and remain on treatment with avapritinib following dose modifications. Updated dose modification procedures have been implemented for patients with thrombocytopenia, and to date, no new intracranial bleeding events have been observed. Cytopenias were the most common Grade 3 and 4 treatment-related AEs. No Grade 5 treatment-related AEs were reported by investigators.

Only three patients (4 percent) discontinued treatment with avapritinib due to treatment-related AEs. Nine patients (13 percent) discontinued treatment with avapritinib due to disease progression, with the majority due to either acute myeloid leukemia (n=3) or associated hematologic neoplasm (n=3).

These updated data on avapritinib are being presented at the 24th Congress of EHA on Saturday, June 15 (Abstract Number: S830). A copy of the oral presentation is available in the "Science—Publications and Presentations" section of Blueprint Medicines' website at www.BlueprintMedicines.com.

Conference Call Information

Blueprint Medicines will host a live conference call and webcast on Monday, June 17, 2019 at 8:30 a.m. ET to review the updated data for avapritinib in SM, as well as the recently announced NDA submission to the FDA for avapritinib for the treatment of PDGFRA Exon 18 mutant gastrointestinal stromal tumors (GIST), regardless of prior therapy, and fourthline GIST. The conference call may be accessed by dialing (855) 728-4793 (domestic) or (503) 343-6666 (international) and referring to conference ID 8549897. A live webcast of the conference call will be available under the "Investors & Media—Events & Presentations" section of Blueprint Medicines' website at www.BlueprintMedicines.com. A replay of the webcast will be available approximately two hours after the call and will be available for 30 days following the call.

About the Clinical Development Program for Avapritinib in SM

Blueprint Medicines is pursuing a broad clinical development program for avapritinib across advanced, indolent and smoldering forms of SM. Avapritinib is currently being evaluated in three ongoing, registration-enabling clinical trials for SM: the Phase 1 EXPLORER trial, the Phase 2 PATHFINDER trial and the Phase 2 PIONEER trial.

The Phase 1 EXPLORER trial was designed to identify the recommended Phase 2 dose for further study and demonstrate proof-of-concept in advanced SM, including patients with ASM, SM-AHN and MCL. The dose escalation portion is complete, and the expansion portion of the trial is ongoing at multiple sites in the United States and United Kingdom. Trial objectives include assessing safety and tolerability, response per modified IWG-MRT-ECNM criteria and patient-reported outcomes.

The Phase 2 PATHFINDER trial is an open-label, single-arm, registration-enabling trial in patients with advanced SM. Patient dosing is ongoing in the trial, which is designed to enroll up to 60 advanced SM patients at sites in the United States, Canada and European Union. The primary efficacy endpoints are ORR and DOR based on modified IWG-MRT-ECNM criteria

The Phase 2 PIONEER trial is a randomized, placebo-controlled, registration-enabling trial in patients with indolent and smoldering SM. Patient dosing is ongoing in the trial, which is designed to enroll up to 112 indolent and smoldering SM patients at sites in the United States, Canada and European Union. The primary endpoint is symptom reductions for avapritinib versus placebo based on the Indolent and Smoldering SM Assessment Form Total Symptom Score. All patients who complete the dose-finding (part 1) and placebo-controlled efficacy (part 2) portions of this trial will have an opportunity to receive avapritinib in an open-label extension (part 3).

SM patients and clinicians interested in ongoing clinical trials can contact the Blueprint Medicines study director at SM@blueprintmedicines.com or 1-617-714-6707. Additional details are available at www.blueprintclinicaltrials.com/SM/ or www.clinicaltrials.gov.

About SM

SM results from the abnormal proliferation and survival of mast cells, which mediate allergic responses. The clinical presentation of SM is heterogeneous, ranging from indolent or smoldering SM to three advanced subtypes – ASM, SM-AHN and MCL. The KIT D816V mutation drives approximately 95 percent of all SM cases, causing debilitating and difficult-to-manage symptoms such as pruritus, flushing, headaches, bone pain, nausea, vomiting, diarrhea, anaphylaxis, abdominal pain and fatigue. While these effects occur across SM patients, symptom burden and poor quality of life are the predominant disease manifestations of indolent and smoldering SM. Advanced SM patients experience organ damage and a median overall survival of about 3.5 years in ASM, two years in SM-AHN and less than six months in MCL.

Currently, there are no approved therapies that selectively inhibit KIT D816V in advanced SM, and no approved therapies for indolent and smoldering SM. New treatments are needed that are more effective and better tolerated than existing advanced SM therapy, as well as for indolent and smoldering SM patients whose symptoms are often not well controlled with symptom-directed therapies.

About Avapritinib

Avapritinib is an investigational, oral precision therapy that selectively and potently inhibits KIT and PDGFRA mutant kinases. It is a type 1 inhibitor designed to target the active kinase conformation; all oncogenic kinases signal via this conformation. Avapritinib has demonstrated broad inhibition of KIT and PDGFRA mutations associated with GIST, including potent activity against activation loop mutations that are associated with resistance to currently approved therapies. In contrast to approved multi-kinase inhibitors, avapritinib has shown marked selectivity for KIT and PDGFRA over other kinases. In addition,

avapritinib is uniquely designed to selectively bind and inhibit D816V mutant KIT, the common driver of disease in approximately 95 percent of all SM patients. Preclinical studies have shown avapritinib potently inhibited KIT D816V at sub-nanomolar potencies with minimal off-target activity.

Blueprint Medicines is initially developing avapritinib for the treatment of advanced GIST, advanced SM, and indolent and smoldering SM. The FDA has granted Breakthrough Therapy Designation to avapritinib for two indications: one for the treatment of unresectable or metastatic GIST harboring the PDGFR α D842V mutation and one for the treatment of advanced SM, including the subtypes of ASM, SM-AHN and MCL.

Blueprint Medicines has an exclusive collaboration and license agreement with CStone Pharmaceuticals for the development and commercialization of avapritinib and certain other drug candidates in Mainland China, Hong Kong, Macau and Taiwan. Blueprint Medicines retains development and commercial rights for avapritinib in the rest of the world

About Blueprint Medicines

Blueprint Medicines is a precision therapy company striving to improve human health. With a focus on genomically defined cancers, rare diseases and cancer immunotherapy, we are developing transformational medicines rooted in our leading expertise in protein kinases, which are proven drivers of disease. Our uniquely targeted, scalable approach empowers the rapid design and development of new treatments and increases the likelihood of clinical success. We are currently advancing four investigational medicines in clinical development, along with multiple research programs. For more information, visit www.BlueprintMedicines.com and follow us on Twitter (@BlueprintMeds) and LinkedIn.

Cautionary Note Regarding Forward-Looking Statements

This press release contains forward-looking statements within the meaning of the Private Securities Litigation Reform Act of 1995, as amended, including, without limitation, statements regarding plans and timelines for the clinical development of avapritinib and Blueprint Medicines' ability to implement those plans; expectations regarding the potential for Blueprint Medicines' current or future clinical trials to be registration-enabling; plans, timelines and expectations for interactions with the FDA and other regulatory authorities; plans and timelines for submitting an NDA to the FDA for avapritinib for the treatment of advanced SM; expectations regarding the potential benefits of avapritinib in treating patients with SM; and Blueprint Medicines' strategy, goals and anticipated milestones, business plans and focus. The words "may," "will," "could," "would," "should," "expect," "plan," "anticipate," "intend," "believe," "estimate," "predict," "project," "potential," "continue," "target" and similar expressions are intended to identify forward-looking statements, although not all forward-looking statements contain these identifying words. Any forward-looking statements in this press release are based on management's current expectations and beliefs and are subject to a number of risks, uncertainties and important factors that may cause actual events or results to differ materially from those expressed or implied by any forward-looking statements contained in this press release, including, without limitation, risks and uncertainties related to the delay of any current or planned clinical trials or the development of Blueprint Medicines' drug candidates, including avapritinib, BLU-667, BLU-554 and BLU-782; Blueprint Medicines' advancement of multiple early-stage efforts; Blueprint Medicines' ability to successfully demonstrate the safety and efficacy of its drug candidates and gain approval of its drug candidates on a timely basis, if at all; the preclinical and clinical results for Blueprint Medicines' drug can

may not support further development of such drug candidates; actions of regulatory agencies, which may affect the initiation, timing and progress of clinical trials; Blueprint Medicines' ability to develop and commercialize companion diagnostic tests for its current and future drug candidates; and the success of Blueprint Medicines' current and future collaborations, including its cancer immunotherapy collaboration with F. Hoffmann-La Roche Ltd and Hoffmann-La Roche Inc. and its collaboration with CStone Pharmaceuticals. These and other risks and uncertainties are described in greater detail in the section entitled "Risk Factors" in Blueprint Medicines' Quarterly Report on Form 10-Q for the period ended March 31, 2019, as filed with the Securities and Exchange Commission (SEC) on May 9, 2019, and any other filings that Blueprint Medicines has made or may make with the SEC in the future. Any forward-looking statements contained in this press release represent Blueprint Medicines' views only as of the date hereof and should not be relied upon as representing its views as of any subsequent date. Except as required by law, Blueprint Medicines explicitly disclaims any obligation to update any forward-looking statements.

Investor Relations Contact

Kristin Hodous 617-714-6674 ir@blueprintmedicines.com

Media Relations Contact

Andrew Law 617-844-8205 media@blueprintmedicines.com



Deepti Radia, Michael W. Deininger, Jason Gotlib, Prithviraj Bose, Mark W Drummond, Elizabeth O. Hexner, William A. Robinson, Albert T Quiery, Elliott Winton, Tracy I. George, Hans-Peter Horny, Ronny Oren, Hongliang Shi, Oleg Schmidt-Kittler, Brenton Mar, Daniel J. DeAngelo



European Hematology Association Annual Meeting Amsterdam, Netherlands, 15 June 2019

Disclosures

Dr. Deepti Radia is an investigator for Blueprint Medicines' ongoing phase 1 and phase 2 studies in advanced, indolent and smoldering systemic mastocytosis

Dr. Radia has the following disclosures:

Consulting or advisory role: Blueprint Medicines, Novartis

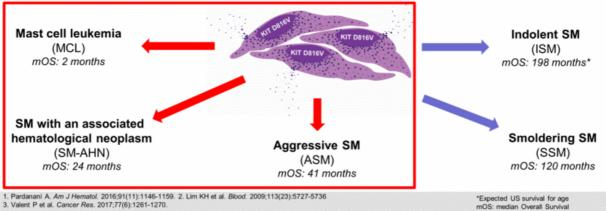
Speaker's Bureau: Novartis

Avapritinib is an investigational agent discovered by and currently in development by Blueprint Medicines Corporation (Blueprint Medicines)

Systemic mastocytosis (SM) is a clonal mast cell disease

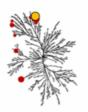
- KIT D816V drives mast cell growth and activation in ~95% of cases
- · Mast cell activation leads to debilitating symptoms
- SM subtyping is based on clinicopathologic features and predicts survival 1-3

Advanced SM (AdvSM) - organ damage




*Expected US survival for age mOS: median Overall Survival

Avapritinib potently and selectively targets KIT D816V











avapritinib

imatinib

macitinih

midostaurin

ripretinib



Binding to other kinases (size is proportional to binding)

KIT D816V biochemical IC ₅₀					
avapritinib*	imatinib*	masitinib#	midostaurin*	ripretinib#	
0.27 nM	8150 nM	>1000 nM	2.9 nM	2.6 nM	

Biochemical binding by DiscoverRX at 3uM

*Evans EK et al. Sci Transl Med. 2017;9(414)
*Blueprint Medicines internal data on file

Kinome illustrations reproduced courtesy of Cell Signaling Technology, Inc. (CSTI) (www.cellsignal.com). Blueprint Medicines is not responsible for the content of the CSTI site.

Phase 1 EXPLORER clinical trial design

Part 2: Expansion (N=37)

Part 1: Dose escalation (N=32)

avapritinib 30-400 mg QD

AdvSM or relapsed/refractory
myeloid malignancy

Cohort 2: 200 mg QD

AdvSM, mIWG-MRT-ECNM
evaluable

Key entry criteria:

- · AdvSM (ASM, SM-AHN or MCL) or relapsed/refractory myeloid malignancy per local assessment
- Age ≥18 years, ECOG performance status 0-3, platelets ≥25 x10⁹/L

Study objectives:

• RP2D, safety, ORR per m-IWG-MRT-ECNM, patient-reported outcomes



All data in this presentation are based on a cut-off of January 2, 2019; QD, once daily RP2D, recommended Phase 2 dose, ECOG, Eastern Cooperative Oncology Group

Central pathology and adjudication implemented

EXPLORER trial now performing central adjudication for confirmation of diagnosis and consistency of response evaluation

Central Assessments

- ✓ Central tryptase and imaging
- ✓ Central pathology and mutation assessment
- ✓ Central adjudication of diagnosis and response
 ✓ Only responses confirmed ≥12 weeks considered

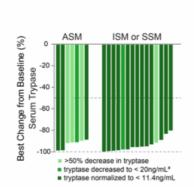
45% of local subtyping changed during central adjudication

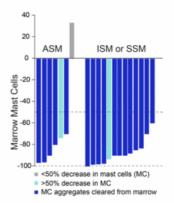
- 1. Found AHN on central pathology (i.e., ASM → SM-AHN, 20%)
- 2. WHO C-findings not present/documented upon review (ie. ASM → ISM, 19%)
- 3. Other central pathology discordance (i.e., MCL found, AHN not found, 6%)

WHO C-findings are complex and mis-subtyping common

- 13 of 34 local diagnoses of ASM were adjudicated to be ISM (12) or SSM (1) due to lack of WHO C-findings upon central review*
- · Presence of WHO C-findings in ASM correlates with higher mast cell burden

Mast cell burden	ASM	ISM/SSM
n	7	15
Median tryptase, ng/mL	270	116
Median marrow biopsy mast cells, %	30	20





*Bone findings that were not large osteolytic lesions, weight loss that was <10% of body weight, splenomegaly, but without hypersplenism (ie. platelets <100K/uL) were most common

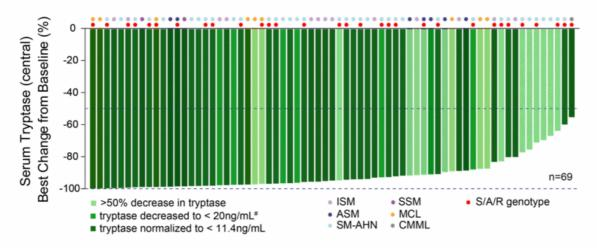
Baseline characteristics

Parameter		All patients (N=69)	mIWG Evaluable* pts (N=39)
Median age, years (range) / Female, n (%)		62 (34 – 83) / 33 (48)	66 (34 – 83) / 21 (54)
SM subtype per central assessment, n (%)*	AdvSM ASM SM-AHN MCL ISM or SSM Not SM (CMML)	53 (77) 7 (10) 37 (54) 9 (13) 15 (22) 1 (1)	39 (100) 3 (8) 28 (72) 8 (20) 0
ECOG performance status, n (%)	0-1 2-3	50 (75) 17 (25)	26 (67) 13 (33)
<i>KIT</i> mutation, per central assays*, n (%)	D816V positive D816Y positive KIT mutation negative	62 (90) 2 (3) 5 (7)	37 (95) 2 (5) 0
SRSF2, ASXL1 and/or RUNX1 (S/A/R) mutation positive, n (%), n=64		31 (45)	22 (56)
Median # of therapies (range) Any, n (%) Midostaurin Cladribine		1 (0 – 4) 42 (61) 15 (22) 11 (16)	1 (0 – 4) 23 (59) 10 (26) 6 (15)
Bone marrow mast cell (MC) burden (%), median (range)		35 (5 – 95)	50 (5 – 95)
Serum tryptase (µg/L), median (range)		163 (12 – 1414)	182 (21 – 765)
KIT D816V allele fraction, median % (range)		9 (0 – 81)	16 (0 – 81)

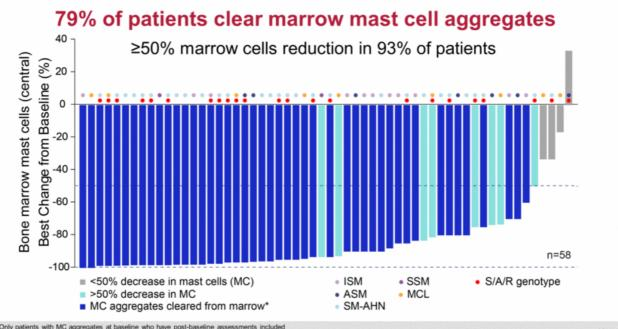
*mIWG Evaluable patients have central diagnosis of AdvSM and adjudicated baseline mIWG-MRT-ECNM C-finding(s) (or MCL) and at least 25 weeks follow up (or EOS)

65% of patients return to normal tryptase levels

≥50% tryptase reduction in every patient treated



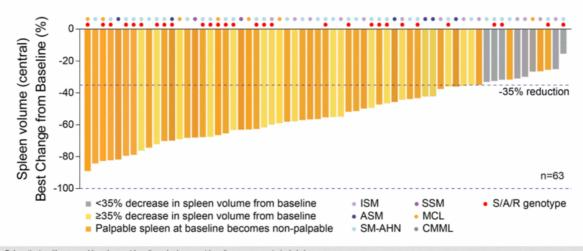
normal serum tryptase is defined as <11.4ng/mL *< 20ng/mL is a criterion for complete remission per mIWG-MRT-ECNM



Only patients with MC aggregates at baseline who have post-baseline assessments included * Clearance of marrow MC aggregates, but necessarily interstitial MC, is a criterion for complete remission per mIWG-MRT-ECNM

84% of palpable spleens become non-palpable

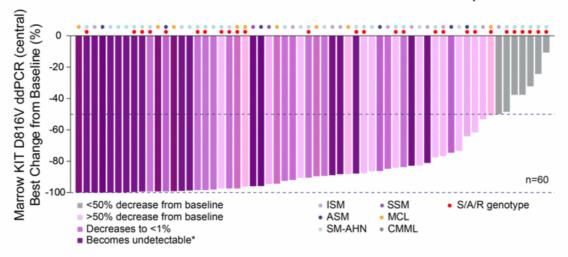
≥35% reduction in spleen volume in 81% of patients



Only patients with measurable spleens at baseline who have post-baseline assessments included *Of 44 palpable spleens at baseline, 37 (84%) become non-palpable. One not shown on figure as no post-baseline scan yet

>50% reduction in marrow KIT D816V in 88% of patients

Marrow KIT D816V becomes undetectable in 33% of patients



Only patients with marrow KIT D816V at baseline who have post-baseline assessments included *Allele fraction is below validated reliable threshold of detection for KIT D816V ddPCR assay of 0.17%

High rate of confirmed mIWG-MRT-ECNM responses across all AdvSM subtypes

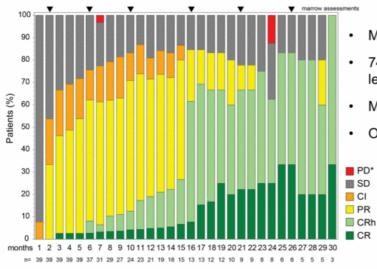
Best <u>confirmed</u> central response, n (%)	All evaluable (n=39)	ASM (n=3)	SM-AHN (n=28)	MCL (n=8)	S/A/R genotype (n=22)
mIWG ORR (CR + CRh + PR + CI)	30 (77)	3 (100)	21 (75)	6 (75)	16 (73)
CR or CRh ¹	9 (23)	0	7 (25)	2 (25)	5 (23)
Complete Remission (CR)	3 (8)	0	2 (7)	1 (13)	1 (5)
CR, partial hematologic recovery ¹ (CRh)	6 (15)	0	5 (18)	1 (13)	4 (18)
Partial Remission (PR)	18 (46)	3 (100)	13 (46)	2 (25)	9 (41)
Clinical Improvement (CI)	3 (8)	0	1 (4)	2 (25)	2 (9)
Stable Disease (SD)	9 (23)	0	7 (25)	2 (25)	6 (27)
Progressive Disease* (PD)	0	0	0	0	0

All responses (CR, CRh, PR, CI) confirmed at ≥12 weeks

S/A/R: A poor prognosis SRSF2, ASXL1 or RUNX1 mutation detected at baseline *No patients were primary progressors within the first 12 weeks

¹ CRh: Requires all criteria for CR be met and response duration must be ≥12 weeks (to be confirmed); however, patient may have residual cytopenias. The following are required for CRh: ANC > 0.5 × 10⁹/L with normal differential (absence of neoplastic MCs and blasts < 1%) and Platelet count > 50 × 10⁹/L and Hgb level > 8.0 g/dL

Responses occur rapidly and deepen over time



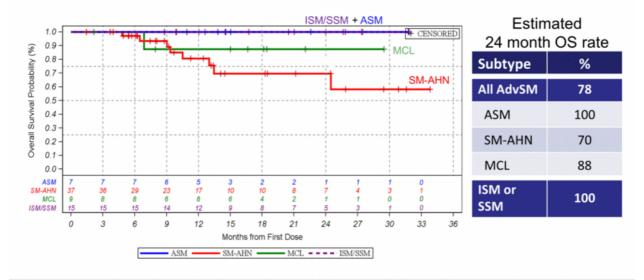
Median time to initial response 2 months

74% of patients maintain response for at least 12 months

- Median time to CR/CRh is 16 months
- On therapy up to 34 months

*Only 3 pts met the mIWG-MRT-ECNM PD response criteria (all transformation to AML), however 6 additional clinical progressions also occurred

Median overall survival not reached for any subtype



Only patients with a central diagnosis of SM shown (n=68)

Treatment-emergent adverse events (AEs)

Adverse event, n (%)	Any Grade	Grade 3/4
NON-HEMATOL	OGICAL AEs >1	5% (N=69)
Periorbital edema	52 (75)	3 (4)
Diarrhea	28 (41)	1 (1)
Nausea	26 (38)	3 (4)
Fatigue	25 (36)	5 (7)
Peripheral Edema	23 (33)	0
Vomiting	22 (32)	3 (4)
Cognitive effects*	22 (32)	3 (4)
Hair color changes	20 (29)	1 (1)
Arthralgia	14 (20)	1 (1)
Abdominal pain	13 (19)	1 (1)
Dizziness	13 (19)	1 (1)
Decreased appetite	12 (17)	Ò
Pruritis	12 (17)	0
Constipation	11 (16)	1 (1)
Dysgeusia	11 (16)	Ó

HEMATOLOGICAL AEs >10% (N=69)

Anemia	38 (55)	20 (29)
Thrombocytopenia	24 (35)	16 (23)
Neutropenia	8 (12)	7 (10)

- Most AEs were grade 1 or 2
- . Cytopenias were most common ≥ grade 3 treatment-related AE
- · No grade 5 treatment-related AEs
- 4% (3/69) discontinued due to treatment-related AEs
 - · Refractory ascites, encephalopathy and ICB
- 13% (9/69) discontinued due to clinical progression
 - 3 AMLs, 3 AHNs, 3 SM
- Intracranial bleeding (ICB) occurred in 7 patients**
 - · 5 of 7 patients resumed therapy
 - · No new ICB events reported since implementing dose modifications for thrombocytopenia
- · 71% (49/69) remain on treatment

AEs of note: ascites (n=6 [9%]; n=1 [1%] at ≥ grade 3), pleural effusion (n=9 [13%], n=1[1%] at ≥ grade 3) *Cognitive effects include: cognitive disorder, confusional state, memory impairment and encephalopathy "1 ICB was in setting of severe head trauma

Patient permission granted for use of photos

Avapritinib induces complete and durable responses across SM spectrum

- 77% confirmed central ORR by mIWG-MRT-ECNM criteria in AdvSM
 - Responses across all subtypes and poor prognosis S/A/R genotype
- Responses occur at a median time of 2 mos and deepen over time
 - Dose escalation patients (even cohort 1) still on therapy up to 34 months
 - KIT D816V eventually becomes undetectable in the marrow in 33% of patients
- Only 4% discontinued for related AEs and 71% remain on treatment
 - Starting dose of 200mg QD and platelet dose modifications implemented to improve long term safety and tolerability
- · Granted Breakthrough Designation for AdvSM and Orphan Designation for Mastocytosis
- Phase 2 trials for AdvSM and ISM/SSM are enrolling in Europe and North America

Acknowledgements

Guys and St. Thomas Trust

Deimante Drasutyte Monika Ciesielska Thompson Olaoni Clare Oni Natalia Curto-Garcia Claire Woodley Yvonne Francis

Donal McLornan

Claire Harrison

Phase I Investigators

Daniel DeAngelo Michael Deininger Jason Gotlib Srdan Verstovsek Prithvi Bose Elizabeth Hexner Albert Quiery William Robinson Mark Drummond Elliott Winton

Tracy George Hans-Peter Horny

Maria Kremyanskaya



Patients & Families





Avapritinib program update teleconference

MONDAY, JUNE 17, 2019



Blueprint Medicines call agenda and participants

Introduction	Kristin Hodous, Senior Manager, Investor Relations
Corporate update	Jeff Albers, Chief Executive Officer
Systemic mastocytosis data presented at 24th EHA Congress	Andy Boral, MD, PhD, Chief Medical Officer
Avapritinib program next steps	Jeff Albers, Chief Executive Officer
Q&A	



Forward-looking statements

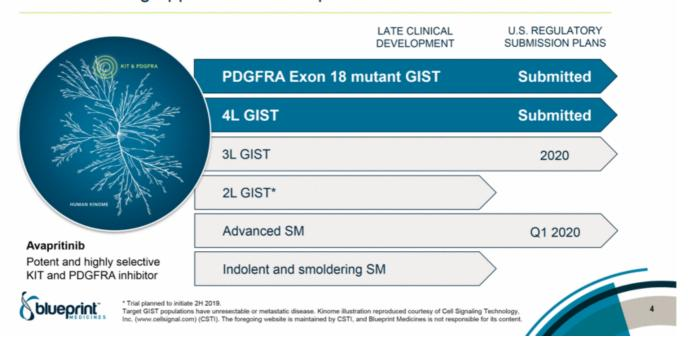
This presentation contains forward-looking statements as defined in the Private Securities Litigation Reform Act of 1995, as amended. The words "may," "will," "could," "should," "should," "should," "should," "anticipate," "intend," "believe," "estimate," "predict," "project," "potential," "continue," "target" and similar expressions are intended to identify forward-looking statements, although not all forward-looking statements include, without limitation, statements regarding plans, timelines and expectations for the development and, if approved by the FDA or other regulatory authorities, commercialization of avapritinib and the ability of Blueprint Medicines Corporation (the "Company") to implement those plans; the potential benefits of Blueprint Medicines' current and future drug candidates in treating patients, including the potential benefits of avapritinib in treating patients with gastrointestinal stromal tumors or systemic mastocytosis; plans and timelines for new drug applications for avapritinib in the United States; plans and timelines for presenting data from current or future clinical trials; plans, timelines and expectations for the initiation of additional clinical trials for the Company's current or future drug candidates; and the Company's strategy, key goals and anticipated milestones, business plans and focus. The Company has based these forward-looking statements on management's current expectations, assumptions, estimates and projections are reasonable, such forward-looking statements are only predictions and involve known and unknown risks, uncertainties and other important factors, many of which are beyond the Company's control and may cause actual results, performance or achievements to differ materially from those expressed or implied by any forward-looking statements. These risks and uncertainties include, without limitation, risks and uncertainties related to the delay of any current or planned clinical trials or the development of the Company's drug candidates, including avapritinib,

These and other risks and uncertainties are described in greater detail under "Risk Factors" in the Company's Quarterly Report on Form 10-Q for the period ended March 31, 2019, as filed with the Securities and Exchange Commission ("SEC") on May 9, 2019, and any other filings the Company has made or may make with the SEC in the future. The Company cannot guarantee future results, outcomes, levels of activity, performance, developments, or achievements, and there can be no assurance that the Company's expectations, intentions, anticipations, beliefs, or projections will result or be achieved or accomplished. The forward-looking statements in this presentation are made only as of the date hereof, and except as required by law, the Company undertakes no obligation to update any forward-looking statements contained in this presentation as a result of new information, future events or otherwise.

This presentation also contains estimates, projections and other statistical data made by independent parties and by the Company relating to market size and growth and other data about the Company's industry. These data involve a number of assumptions and limitations, and you are cautioned not to give undue weight to such estimates. In addition, projections, assumptions and estimates of the Company's future performance and the future performance of the markets in which the Company operates are necessarily subject to a high degree of uncertainty and risk.



First new drug application for avapritinib submitted to FDA





<u>Deepti Radia</u>, Michael W. Deininger, Jason Gotlib, Prithviraj Bose, Mark W Drummond, Elizabeth O. Hexner, William A. Robinson, Albert T Quiery, Elliott Winton, Tracy I. George, Hans-Peter Horny, Ronny Oren, Hongliang Shi, Oleg Schmidt-Kittler, Brenton Mar, Daniel J. DeAngelo



European Hematology Association Annual Meeting Amsterdam, Netherlands, 15 June 2019

Phase 1 EXPLORER clinical trial design

Part 2: Expansion (N=37)

Part 1: Dose escalation (N=32)

avapritinib 30-400 mg QD

AdvSM or relapsed/refractory
myeloid malignancy

Cohort 2: 200 mg QD

AdvSM, mIWG-MRT-ECNM
evaluable

Key entry criteria:

- AdvSM (ASM, SM-AHN or MCL) or relapsed/refractory myeloid malignancy per local assessment
- Age ≥18 years, ECOG performance status 0-3, platelets ≥25 x10⁹/L
 Study objectives:
- RP2D, safety, ORR per m-IWG-MRT-ECNM, patient-reported outcomes

EXPLORER

Advanced SM

All data in this presentation are based on a cut-off of January 2, 2019; QD, once daily RP2D, recommended Phase 2 dose, ECOG, Eastern Cooperative Oncology Group

Central pathology and adjudication implemented

EXPLORER trial now performing central adjudication for confirmation of diagnosis and consistency of response evaluation

Central Assessments

Central tryptase and imaging

- ✓ Central pathology and mutation assessment
- ✓ Central adjudication of diagnosis and response
 ✓ Only responses confirmed ≥12 weeks considered

45% of local subtyping changed during central adjudication

- 1. Found AHN on central pathology (i.e., ASM → SM-AHN, 20%)
- 2. WHO C-findings not present/documented upon review (ie. ASM → ISM, 19%)
- 3. Other central pathology discordance (i.e., MCL found, AHN not found, 6%)

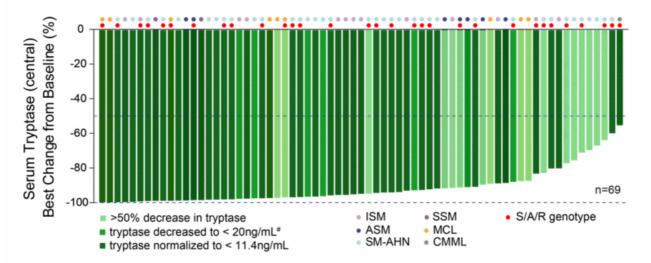
Baseline characteristics

Parameter		All patients (N=69)	mIWG Evaluable* pts (N=39)
Median age, years (range) / Female,	n (%)	62 (34 – 83) / 33 (48)	66 (34 – 83) / 21 (54)
SM subtype per central assessment, n (%)*	AdvSM ASM SM-AHN MCL ISM or SSM Not SM (CMML)	53 (77) 7 (10) 37 (54) 9 (13) 15 (22) 1 (1)	39 (100) 3 (8) 28 (72) 8 (20) 0
ECOG performance status, n (%)	0-1 2-3	50 (75) 17 (25)	26 (67) 13 (33)
KIT mutation, per central assays#, n (%)	D816V positive D816Y positive KIT mutation negative	62 (90) 2 (3) 5 (7)	37 (95) 2 (5) 0
SRSF2, ASXL1 and/or RUNX1 (S/A/R) mutation positive, n (%), n=64		31 (45)	22 (56)
Prior anti-neoplastic therapy	Median # of therapies (range) Any, n (%) Midostaurin Cladribine	1 (0 – 4) 42 (61) 15 (22) 11 (16)	1 (0 – 4) 23 (59) 10 (26) 6 (15)
Bone marrow mast cell (MC) burden (9	6), median (range)	35 (5 – 95)	50 (5 – 95)
Serum tryptase (µg/L), median (range)		163 (12 – 1414)	182 (21 – 765)
KIT D816V allele fraction, median % (r	ange)	9 (0 – 81)	16 (0 – 81)

*mIWG Evaluable patients have central diagnosis of AdvSM and adjudicated baseline mIWG-MRT-ECNM C-finding(s) (or MCL) and at least 25 weeks follow up (or EOS)

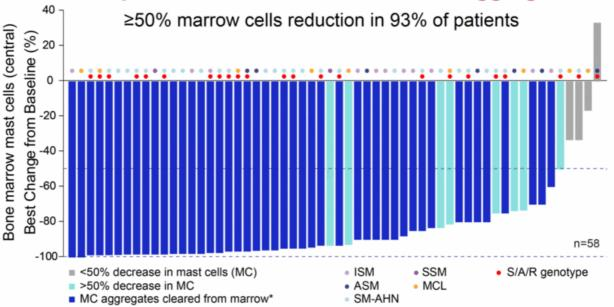
65% of patients return to normal tryptase levels

≥50% tryptase reduction in every patient treated



normal serum tryptase is defined as <11.4ng/mL * < 20ng/mL is a criterion for complete remission per mIWG-MRT-ECNM

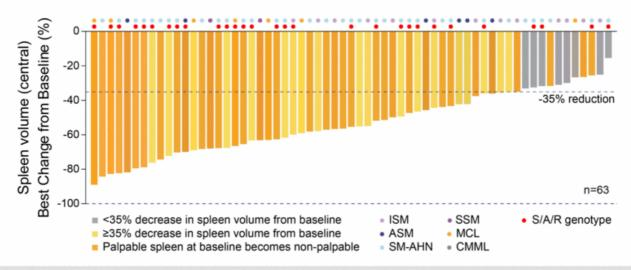




Only patients with MC aggregates at baseline who have post-baseline assessments included * Clearance of marrow MC aggregates, but necessarily interstitial MC, is a criterion for complete remission per mIWG-MRT-ECNM

84% of palpable spleens become non-palpable

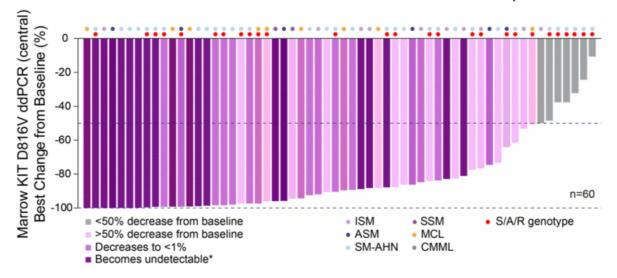
≥35% reduction in spleen volume in 81% of patients



Only patients with measurable spleens at baseline who have post-baseline assessments included *Of 44 palpable spleens at baseline, 37 (84%) become non-palpable. One not shown on figure as no post-baseline scan yet

>50% reduction in marrow KIT D816V in 88% of patients

Marrow KIT D816V becomes undetectable in 33% of patients



Only patients with marrow KIT D816V at baseline who have post-baseline assessments included *Allele fraction is below validated reliable threshold of detection for KIT D816V ddPCR assay of 0.17% and the contract of the co

High rate of confirmed mIWG-MRT-ECNM responses across all AdvSM subtypes

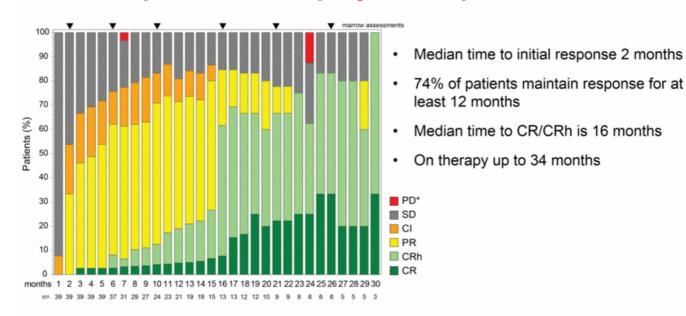
Best <u>confirmed</u> central response, n (%)	All evaluable (n=39)	ASM (n=3)	SM-AHN (n=28)	MCL (n=8)	S/A/R genotype (n=22)
mIWG ORR (CR + CRh + PR + CI)	30 (77)	3 (100)	21 (75)	6 (75)	16 (73)
CR or CRh1	9 (23)	0	7 (25)	2 (25)	5 (23)
Complete Remission (CR)	3 (8)	0	2 (7)	1 (13)	1 (5)
CR, partial hematologic recovery ¹ (CRh)	6 (15)	0	5 (18)	1 (13)	4 (18)
Partial Remission (PR)	18 (46)	3 (100)	13 (46)	2 (25)	9 (41)
Clinical Improvement (CI)	3 (8)	0	1 (4)	2 (25)	2 (9)
Stable Disease (SD)	9 (23)	0	7 (25)	2 (25)	6 (27)
Progressive Disease* (PD)	0	0	0	0	0

All responses (CR, CRh, PR, CI) confirmed at ≥12 weeks

S/A/R: A poor prognosis SRSF2, ASXL1 or RUNX1 mutation detected at baseline *No patients were primary progressors within the first 12 weeks

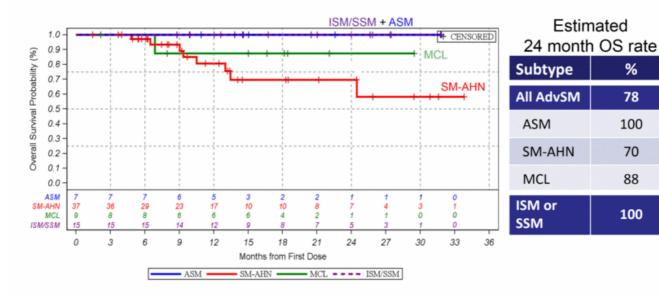
¹ CRh: Requires all criteria for CR be met and response duration must be ≥12 weeks (to be confirmed); however, patient may have residual cytopenias. The following are required for CRh: ANC > 0.5 × 10⁹/L with normal differential (absence of neoplastic MCs and blasts < 1%) and Platelet count > 50 × 10⁹/L and Hgb level > 8.0 g/dL

Responses occur rapidly and deepen over time

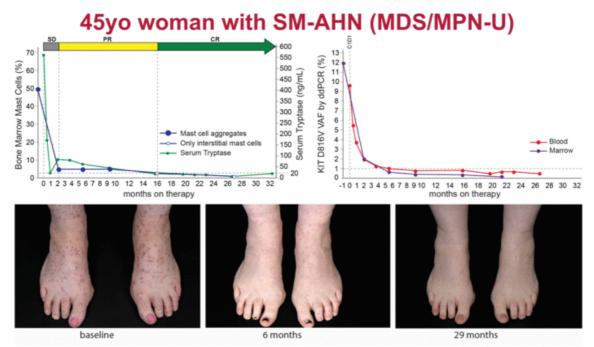


*Only 3 pts met the mIWG-MRT-ECNM PD response criteria (all transformation to AML), however 6 additional clinical progressions also occurred

Median overall survival not reached for any subtype



Only patients with a central diagnosis of SM shown (n=68)



Patient permission granted for use of photos

Treatment-emergent adverse events (AEs)

Adverse event, n (%)	Any Grade	Grade 3/4	
NON-HEMATOLOGICAL AEs >15% (N=69)			
Periorbital edema	52 (75)	3 (4)	
Diarrhea	28 (41)	1 (1)	
Nausea	26 (38)	3 (4)	
Fatigue	25 (36)	5 (7)	
Peripheral Edema	23 (33)	0	
Vomiting	22 (32)	3 (4)	
Cognitive effects*	22 (32)	3 (4)	
Hair color changes	20 (29)	1 (1)	
Arthralgia	14 (20)	1 (1)	
Abdominal pain	13 (19)	1 (1)	
Dizziness	13 (19)	1 (1)	
Decreased appetite	12 (17)	0	
Pruritis	12 (17)	0	
Constipation	11 (16)	1 (1)	
Dysgeusia	11 (16)	0	

HEMATOLOGICAL AEs >10% (N=69)

Anemia	38 (55)	20 (29)
Thrombocytopenia	24 (35)	16 (23)
Neutropenia	8 (12)	7 (10)

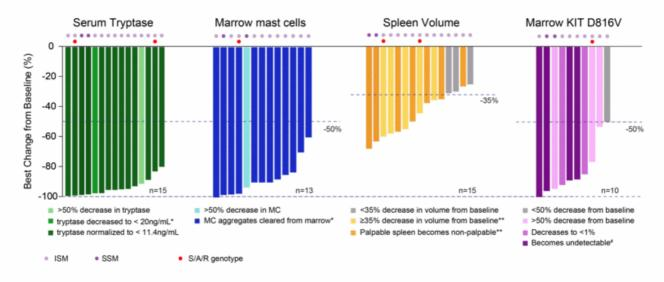
- · Most AEs were grade 1 or 2
- Cytopenias were most common ≥ grade 3 treatment-related AE
- · No grade 5 treatment-related AEs
- 4% (3/69) discontinued due to treatment-related AEs
 - · Refractory ascites, encephalopathy and ICB
- 13% (9/69) discontinued due to clinical progression
 - 3 AMLs, 3 AHNs, 3 SM
- Intracranial bleeding (ICB) occurred in 7 patients**
 - 5 of 7 patients resumed therapy
 - No new ICB events reported since implementing dose modifications for thrombocytopenia
- 71% (49/69) remain on treatment

AEs of note: ascites (n=6 [9%]; n=1 [1%] at ≥ grade 3), pleural effusion (n=9 [13%], n= 1[1%] at ≥ grade 3) *Cognitive effects include: cognitive disorder, confusional state, memory impairment and encephalopathy "1 ICB was in setting of severe head trauma

Avapritinib induces complete and durable responses across SM spectrum

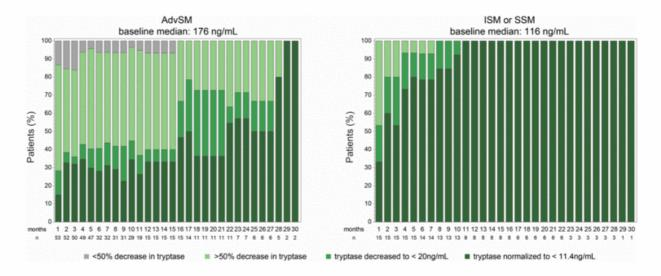
- 77% confirmed central ORR by mIWG-MRT-ECNM criteria in AdvSM
 - Responses across all subtypes and poor prognosis S/A/R genotype
- Responses occur at a median time of 2 mos and deepen over time
 - Dose escalation patients (even cohort 1) still on therapy up to 34 months
 - KIT D816V eventually becomes undetectable in the marrow in 33% of patients
- Only 4% discontinued for related AEs and 71% remain on treatment
 - Starting dose of 200mg QD and platelet dose modifications implemented to improve long term safety and tolerability
- Granted Breakthrough Designation for AdvSM and Orphan Designation for Mastocytosis
- Phase 2 trials for AdvSM and ISM/SSM are enrolling in Europe and North America

ISM and SSM patients have deep reductions in mast cell burden



ISM patients rapidly achieve normal tryptase levels

Over half have normal tryptase by 2 months and every patient by 11 months in ISM



Key avapritinib program next steps in systemic mastocytosis

Status

Planned next steps

1. Advanced SM

- · All patients have benefit on measures of mast cell burden
- Confirmed 77% ORR per central review
- 71% still on treatment with durations up to nearly 3 years
- · Well-tolerated to date
- FDA breakthrough therapy designation

Submit NDA for advanced SM in Q1 2020, based on full data from the Phase 1 EXPLORER trial and initial data from the Phase 2 PATHFINDER trial

2. Indolent SM

- Activity at the lowest dose levels tested in advanced SM
- Profound reductions on measures of mast cell burden in all ISM patients enrolled in the Phase 1 EXPLORER trial
- · Well-tolerated to date

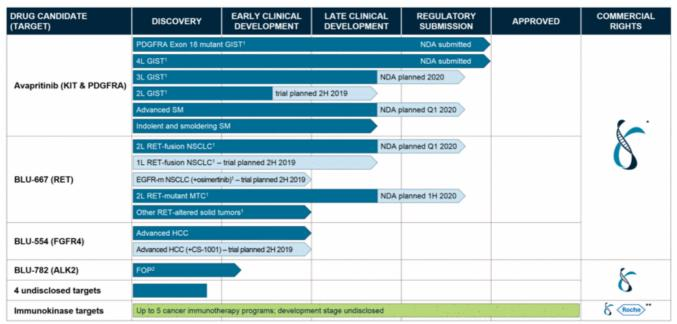
Present initial data from Part 1 (dose finding) of the Phase 2 PIONEER trial in 2H 2019



Data presented at 24th EHA Congress in June 2019. Data cut-off date: January 2, 2019.

Avapritinib granted Breakthrough Therapy Designation for the treatment of advanced SM, including the subtypes of aggressive SM, SM with an associated hematologic neoplasm and mast cell leukemia.

Rapidly advancing pipeline of investigational precision therapies



EGFR m. EGFR mutant. FOP. fibrodysplasia cosificans progressive: GIST, gastionitestinal stromal tumors; HCC, hepatocellular carcinoma; NSCLC, non-small cell lung cancer; MTC, medullary byroid cancer; SM, systemic mastocytosis. ¹ Unresectable or metastatic disease. ¹ Phase 1 trial in healthy volunteers orgoing. Phase 2 tail in patients with FOP planned C4 2013. ¹ Cibione Pharmaceuticals has exclusive rights to develop and commercialize assprintin). BLU-955 and BLU-967 in Manifest China, Hong Kong, Macau and Taiwan Bluopert Mediciones in the rest of the volunt-disease programs and ex-Vol. 5 commercialization rights for up to the programs relates all cigits in the rest of the volunt-disease programs and ex-Volunt-disease programs are ex-Volunt-disease programs and ex-Volunt-disease programs and ex-Volunt-disease programs and ex-Volunt-disease programs and ex-Volunt-disease programs are ex-Volunt-disease programs and ex-Volunt-disease programs and ex-Volunt-disease programs are ex-

