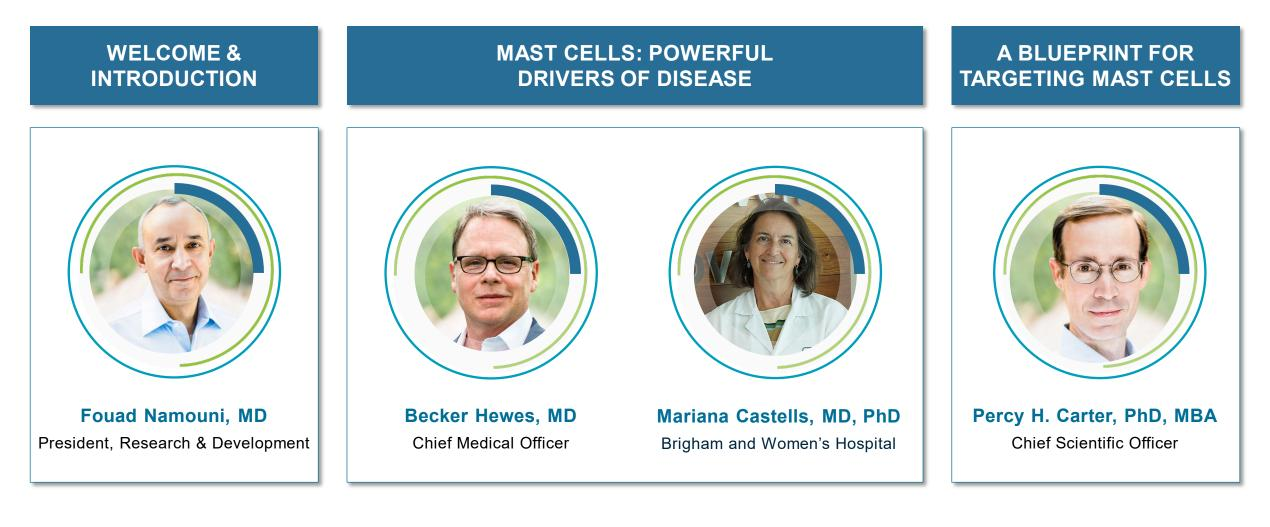


### THE POWERFUL MAST CELL

a promising target in treating allergic and inflammatory diseases

April 25, 2024

### Today's agenda and speakers





#### Forward-looking statements

This presentation contains forward-looking statements within the meaning of the Private Securities Litigation Reform Act of 1995, as amended, including, without limitation, statements regarding plans, strategies, timelines and expectations for the company's future business growth, including the company's vision for mast cell driven diseases and the possibility of capturing multiple blockbuster opportunities; statements regarding whether any of the company's product candidates will successfully address medical needs; statements regarding the company's potential to drive innovation in allergic and inflammatory disease and its potential to revolutionize the allergy/inflammation space with BLU-808; statements regarding plans and expectations for the company's current or future approved drugs and drug candidates; the potential benefits of any of the company's current or future approved drugs or drug candidates in treating patients; and the company's strategy, goals, business plans and focus.

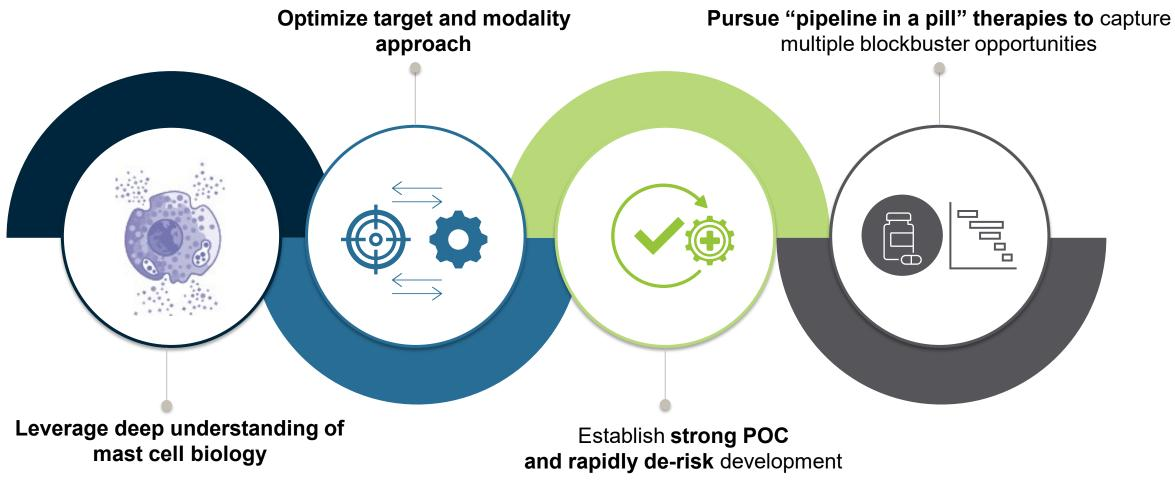
The words "aim," "may," "will," "could," "should," "expect," "plan," "anticipate," "intend," "believe," "estimate," "predict," "project," "potential," "continue," "target" and similar expressions are intended to identify forward-looking statements, although not all forward-looking statements contain these identifying words. Any forward-looking statements in this presentation are based on management's current expectations and beliefs and are subject to a number of risks, uncertainties and important factors that may cause actual events or results to differ materially from those expressed or implied by any forward-looking statements contained in this presentation, including, without limitation, risks and uncertainties related the company's ongoing and planned research and discovery activities, ability to conduct ongoing and planned clinical trials, clinical supply of current or future drug candidates, commercial supply of current or future approved products, and launching, marketing and selling current or future approved products; the company's ability and plans to continue to expand a commercial infrastructure, and successfully launch, market and sell current or future approved products; the company's ability to successfully expand the approved indications for AYVAKIT/AYVAKYT or obtain marketing approval for AYVAKIT/AYVAKYT in additional geographies in the future; the delay of any current or planned clinical trials or the development of the company's current or future drug candidates; the company's advancement of multiple early-stage efforts; the company's ability to successfully demonstrate the safety and efficacy of its drug candidates and gain approval of its drug candidates on a timely basis, if at all; the preclinical and clinical results for the company's drug candidates, which may not support further development of such drug candidates either as monotherapies or in combination with other agents or may impact the anticipated timing of data or regulatory submissions; the timing of the initiation of clinical trials and trial cohorts at clinical trial sites and patient enrollment rates; actions of regulatory agencies, which may affect the initiation, timing and progress of clinical trials; the company's ability to obtain, maintain and enforce patent and other intellectual property protection for AYVAKIT/AYVAKYT or any drug candidates it is developing; the company's ability to successfully expand its operations, research platform and portfolio of therapeutic candidates, and the timing and costs thereof; and the success of the company's current and future collaborations, financing arrangements, partnerships or licensing arrangements. These and other risks and uncertainties are described in greater detail in the section entitled "Risk Factors" in the company's filings with the Securities and Exchange Commission (SEC), including the company's most recent Annual Report on Form 10-K, as supplemented by its most recent Quarterly Report on Form 10-Q and any other filings that the company has made or may make with the SEC in the future. The forward-looking statements in this presentation are made only as of the date hereof, and except as required by law, the company undertakes no obligation to update any forward-looking statements contained in this presentation as a result of new information, future events or otherwise. Accordingly, readers are cautioned not to place undue reliance on these forward-looking statements.

This presentation also contains estimates, projections and other statistical data made by independent parties and by the company relating to market size and growth and other data about the company's industry. These data involve a number of assumptions and limitations, and you are cautioned not to give undue weight to such estimates. In addition, projections, assumptions and estimates of the company's future performance and the future performance of the markets in which the company operates are necessarily subject to a high degree of uncertainty and risk.

Blueprint Medicines, AYVAKIT, AYVAKYT and associated logos are trademarks of Blueprint Medicines Corporation.

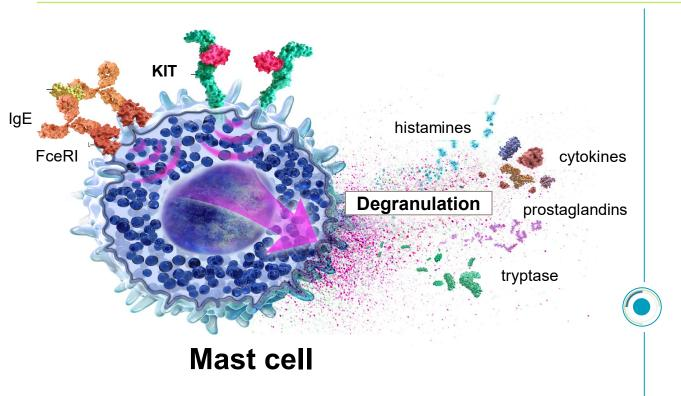


### Blueprint's scientific vision for mast cell driven diseases

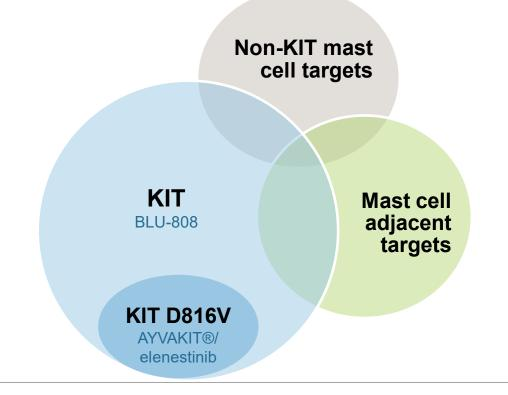




### Mast cells are core drivers in a range of inflammatory diseases



- Central effector cell in many inflammatory diseases
- Activation leads to release of multiple classes of inflammatory molecules with a broad range of physiological effects
- KIT is a clinically validated master control switch for mast cells



- Monotherapy opportunities to inhibit wtKIT, a primary mast cell target
- Opportunities for novel regimens of combination approaches at intersections between therapeutic targets



# Blueprint is poised to drive a new wave of innovation in allergic and inflammatory disease



Mast cells are key drivers of inflammatory responses, yet therapeutic interventions have focused on the mediators not the source.



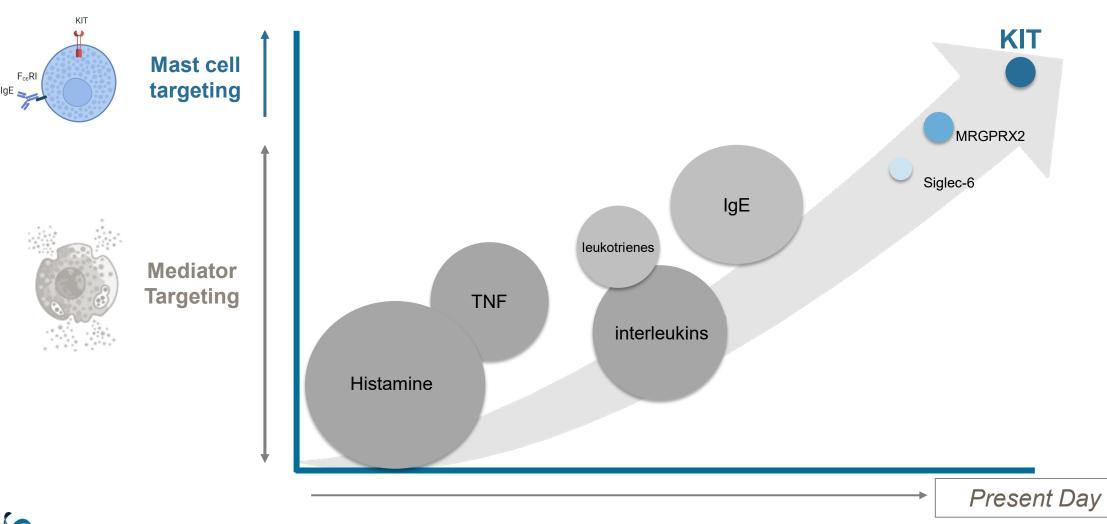
**Directly inhibiting activation and degranulation of mast cells** is an innovative approach to how we treat several allergic disorders.



Blueprint is well positioned to succeed in large patient populations with significant medical need by delivering blockbuster medicines.



Directly targeting the mast cell stands out as an attractive opportunity in the allergy and inflammation space





Mast Cells: Powerful Drivers of Disease

A Conversation with Dr. Becker Hewes and Dr. Mariana Castells



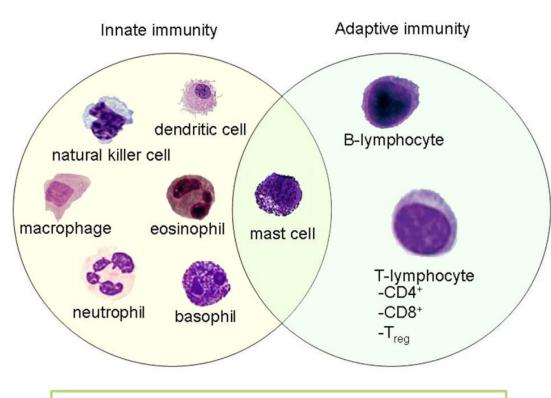
### Mariana Castells, MD, PhD



- Brigham and Women's Hospital, Boston
  - Director, Mastocytosis Center
  - Director, Drug Hypersensitivity and Desensitization Center
- Professor, Harvard Medical School
- Board of Directors: AAAAI, ABAI
  - AAAAI Foundation Research Chair
- PIONEER trial investigator



### Mast cells are central to multiple components of immune response



Key roles impacting both innate and adaptive immunity

First line of defense against pathogens, and respond to other stimuli including allergens

Enriched in tissues that **interface with external environment**, including skin, lungs, GI system

**Degranulation** releases inflammatory modulators to protect the body

Downstream impact on multiple cell types of the adaptive immune system

Pathogenic behavior can cause disruption across immune system

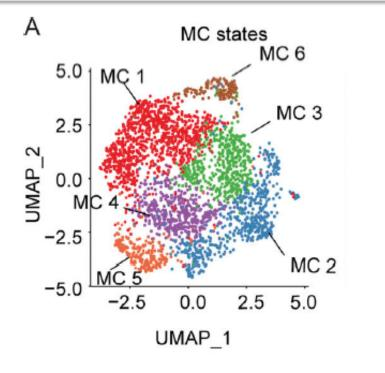


Does location of the mast cell drive differences in normal or pathologic biology?

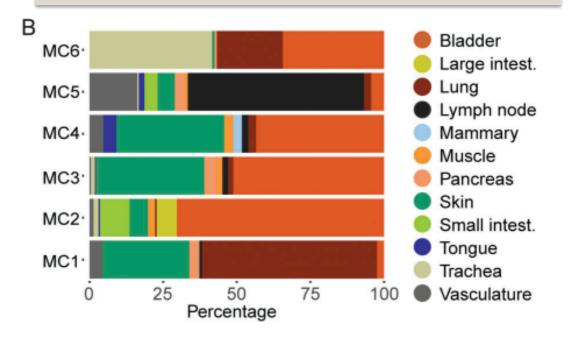


### Mast cell phenotype and tissue distribution vary widely

Genetic profiling reveal 6 distinct mast cell subsets all of which express KIT.



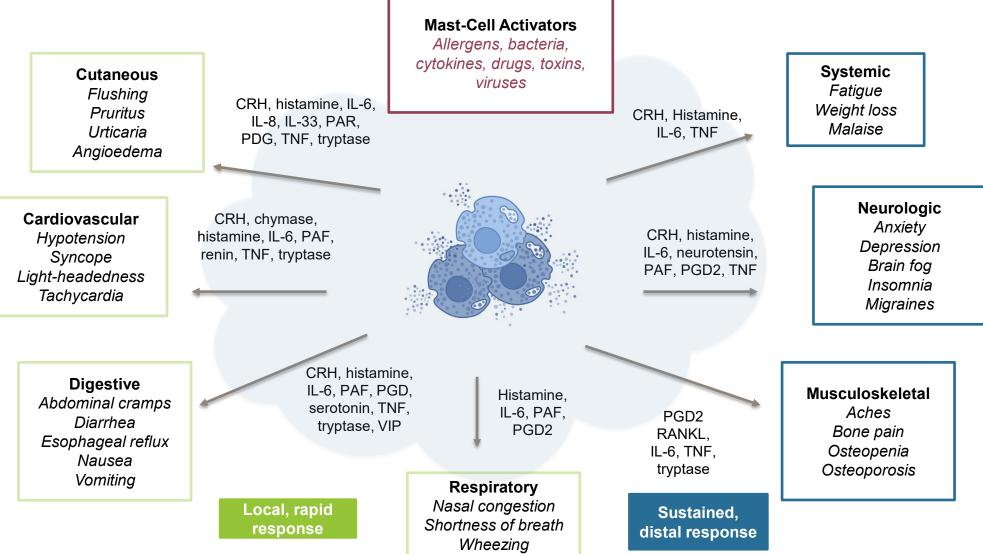
All tissues examined have unique mast cell repertoires.



- Mast cell variation in location and phenotype may drive differential disease manifestations.
- Ideally therapy should be tailored to the desired effect in the target tissue.



### Mast cells impact behavior of cells throughout the body

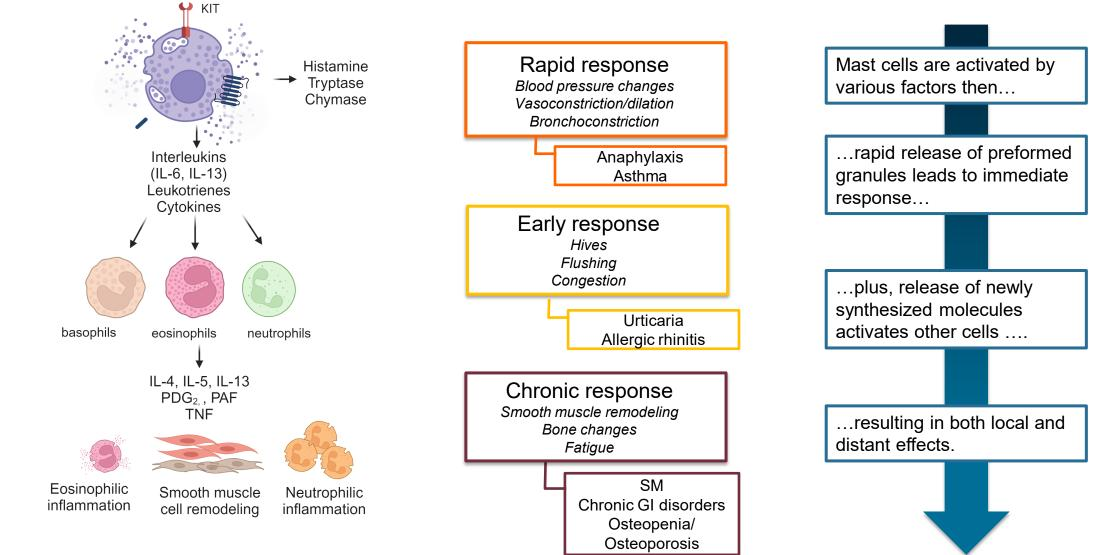




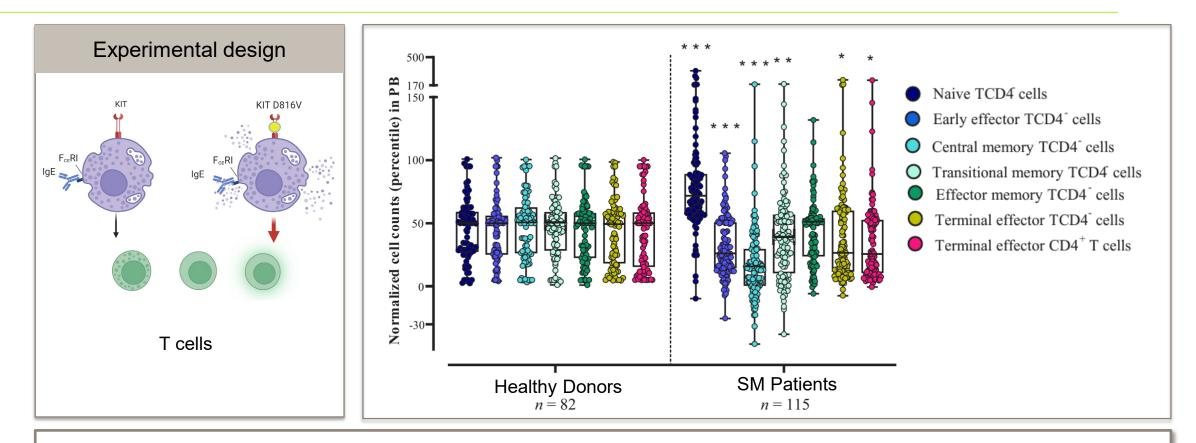
How do mast cells contribute to inflammation throughout the body?



### Mast cell activation initiates a wide range of pathological effects



### Insights from SM: mast cells influence the adaptive immune system



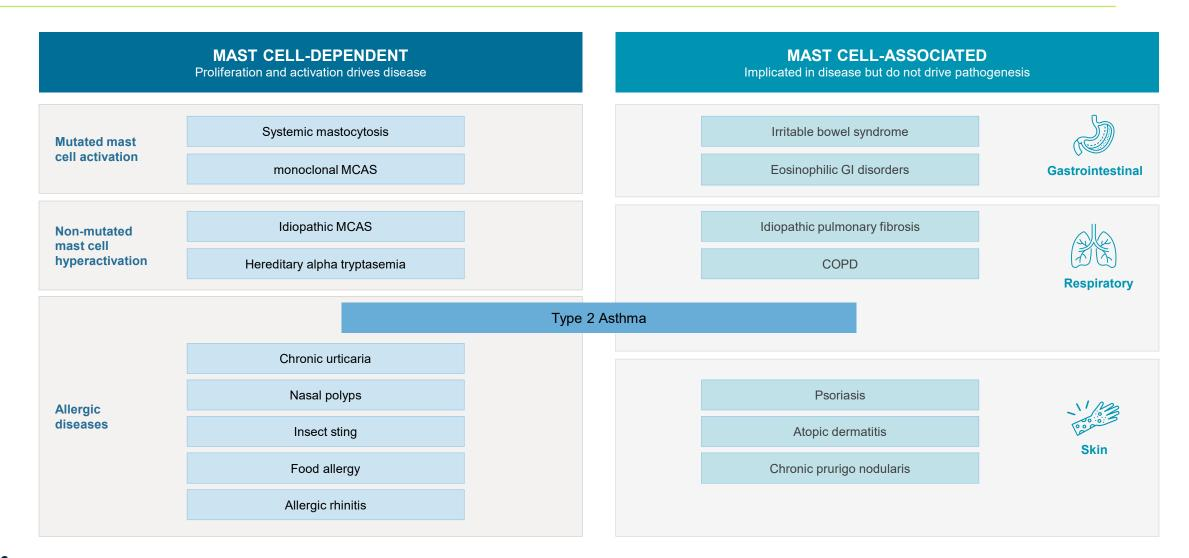
- KIT D816V mutant provides a system to study the interplay between mast cells and other components of the immune system
- Altered mast cell function results in changes across subtypes of T-cells
- Similar fingerprints of altered T-cell function are seen in other diseases



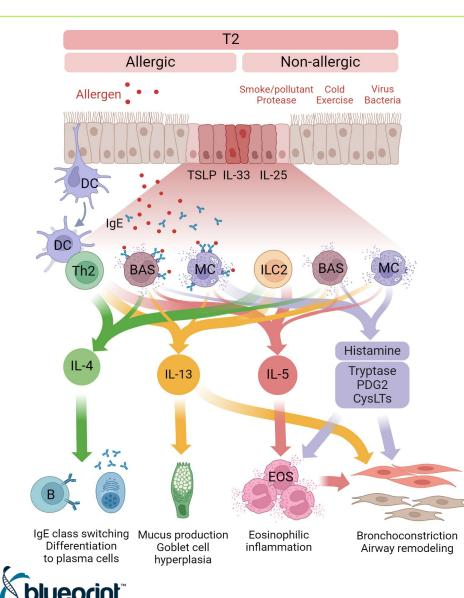
What role do mast cells play in disease pathogenesis?

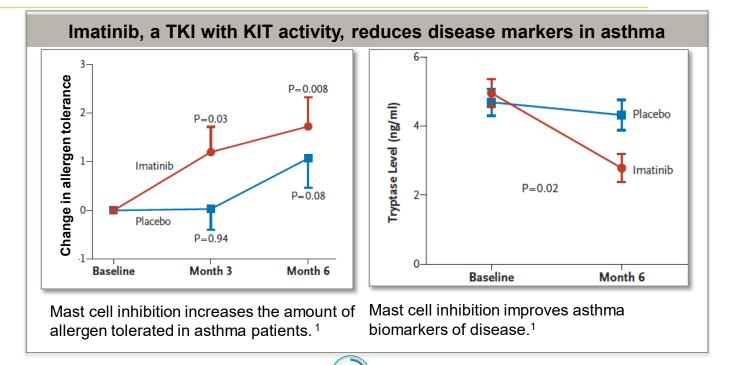


## Mast cells range from primary disease driver to a secondary response resulting from inflammation



### Disease state: mast cells play a role in pathophysiology of T2 asthma

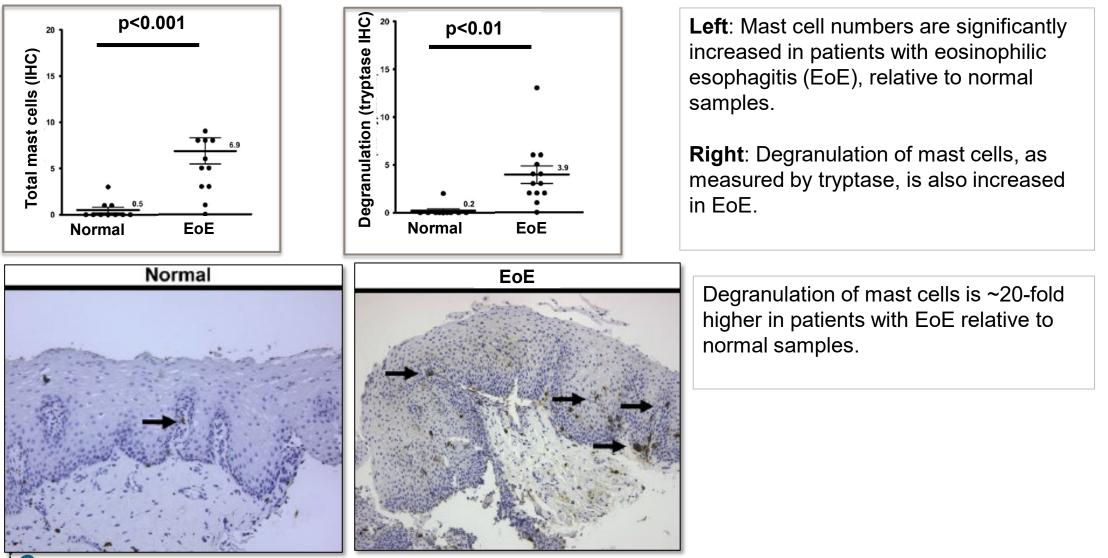




Therapeutic opportunity to address underlying drivers of disease by:

- Inhibiting IgE-mediated mast cell degranulation
- Depleting mast cell numbers
- Utilizing combination therapies to target both mast cells and other immune cells chronically activated in disease

## *Disease state:* mast cells are present and activated in eosinophilic esophagitis patient samples



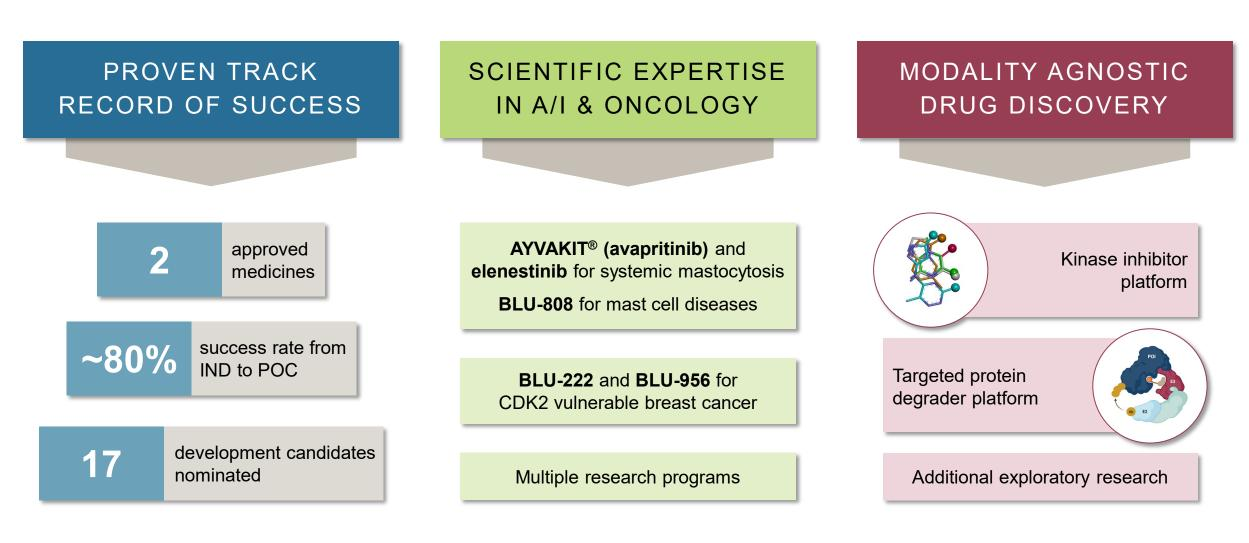
Abonia, J.P et al (2010) Journal of Allergy and Clinical Immunology

### A Blueprint for Targeting Mast Cells

Percy H. Carter

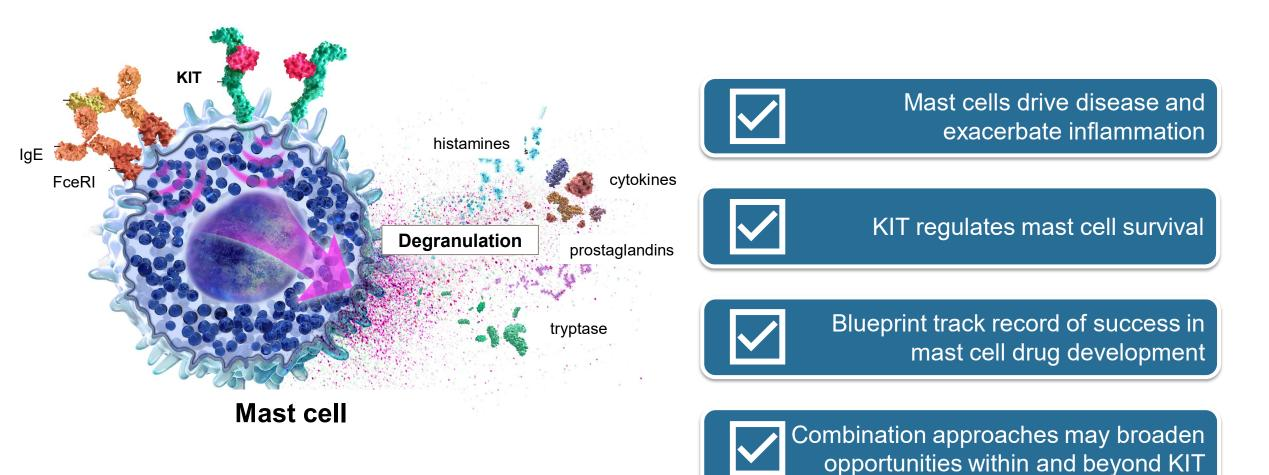


### We are achieving R&D scale by leveraging our strengths



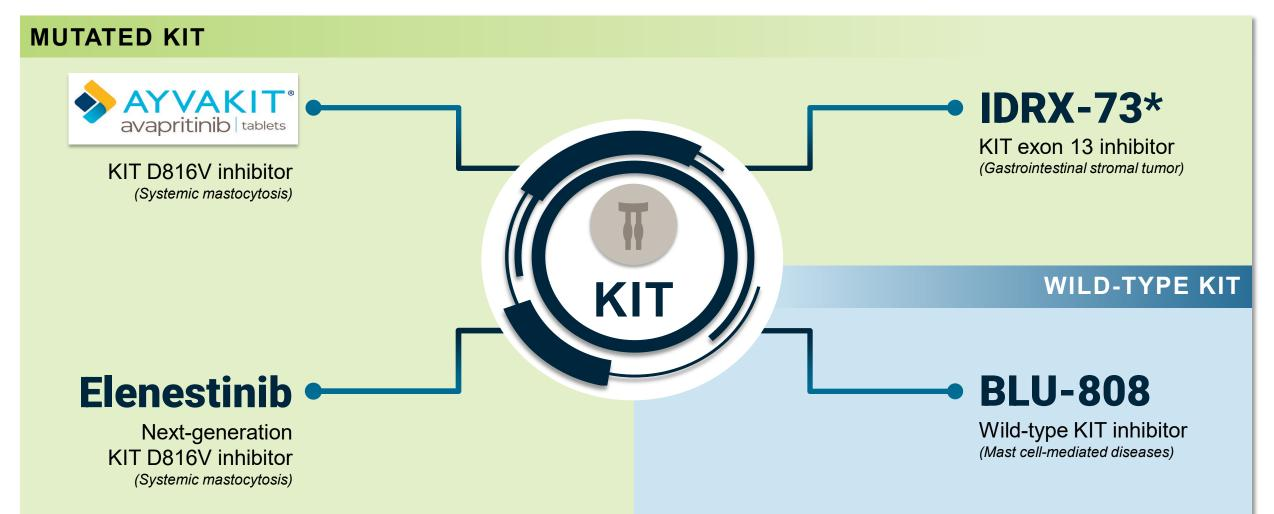


### KIT is a key regulator of mast cell activation and proliferation





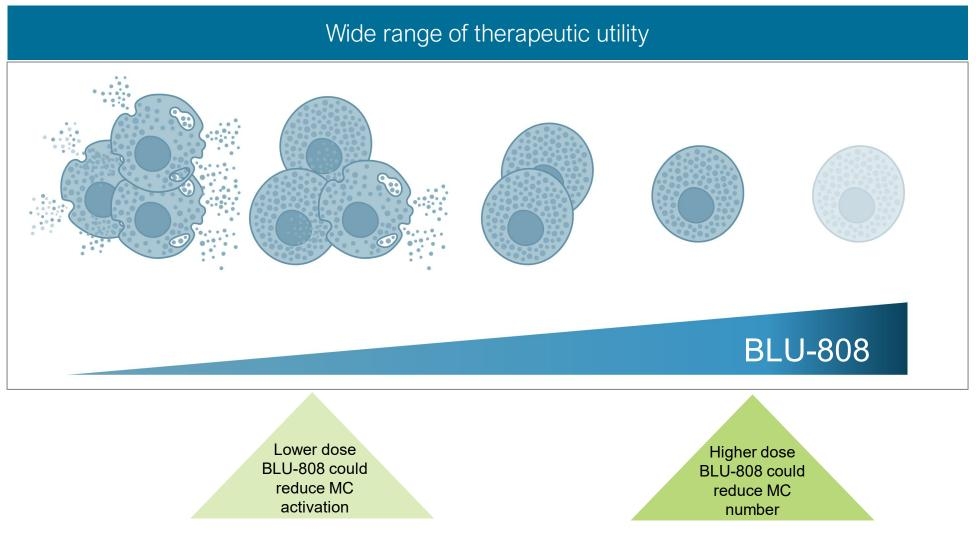
### Scientific leadership in KIT biology



1 approved and 3 clinical-stage highly selective and potent KIT inhibitors designed by Blueprint scientists



With BLU-808, tunable dosing could enable controlled reduction of mast cell number and activity





### Wild-type KIT inhibitor BLU-808 has first- and best-in-class potential

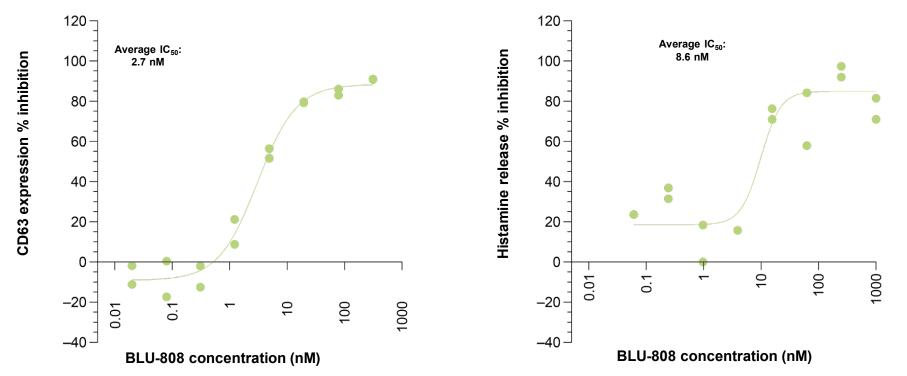
	BLU-808
Potency	
pKIT cellular IC <sub>50</sub> (nM)	0.37
WT KIT-dependent proliferation IC <sub>50</sub> (nM)	1.3
Human-derived CD34 <sup>+</sup> mast cells: inhibition of CD63 extracellular expression $IC_{50}$ (nM)	2.7
Human-derived CD34 <sup>+</sup> mast cells: inhibition of histamine degranulation IC <sub>50</sub> (nM)	8.6
Selectivity	
S(10) @ 3 µM	0.042
PDGFRA / PDGFRB / FLT3 cellular selectivity <sup>a</sup>	>300x/>400x/>9600x
CSF1R Kd selectivity	>800x
Brain penetrance (Kp <sub>u,u</sub> )	0.021
Preclinical PK supports once daily oral dosing	

IND submission on-track for Q2 2024, then plan to initiate HV study



### BLU-808 inhibits activation of human-derived CD34+ mast cells



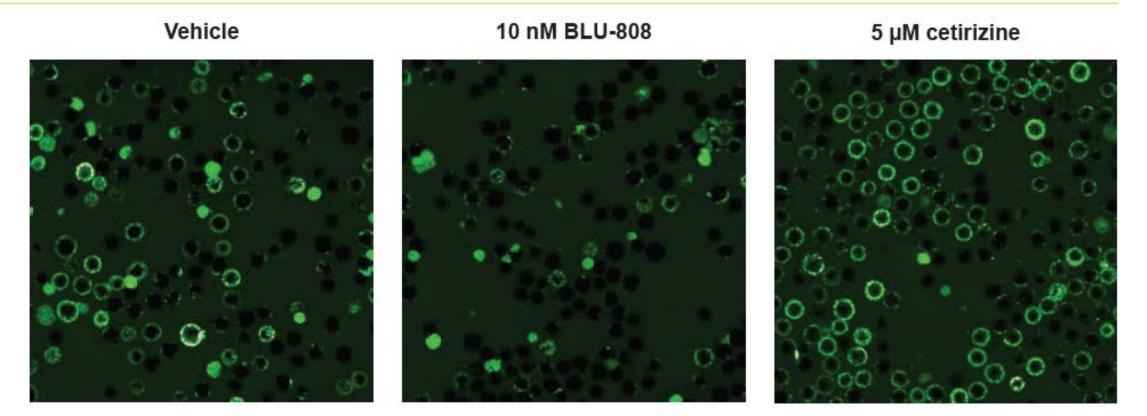


#### BLU-808 is potent in two human-derived CD34<sup>+</sup> mast cell assays

- BLU-808 inhibits the expression of CD63 at the cell surface, which is a marker of mast cell degranulation
- Inhibition of histamine release shows that BLU-808 can reduce degranulation and subsequent release of inflammatory molecules



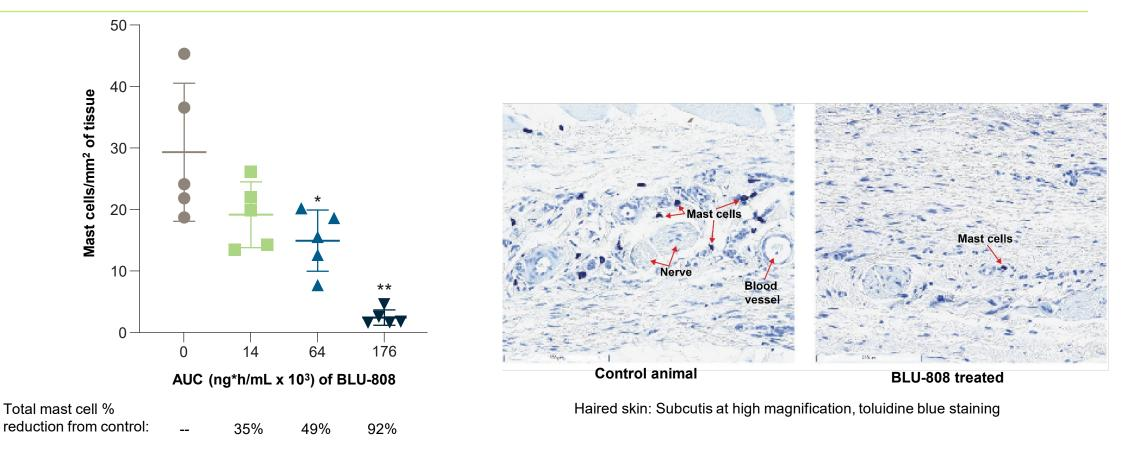
### BLU-808 inhibits degranulation of human-derived CD34+ mast cells



- BLU-808 targets the source of histamine and other mediators by preventing mast cell degranulation
  - Mast cells were labeled in green to visualize degranulation. Following stimulation, the increase in green fluorescence indicated that degranulation occurred in mast cells treated with vehicle and 5 µM cetirizine, however BLU-808 inhibited degranulation, as shown by reduced fluorescence intensity.
  - Cetirizine, a control here, is an antihistamine that does not affect degranulation in mast cells at lower concentrations<sup>1,2</sup>



### BLU-808 can decrease mast cells in an exposure-dependent manner



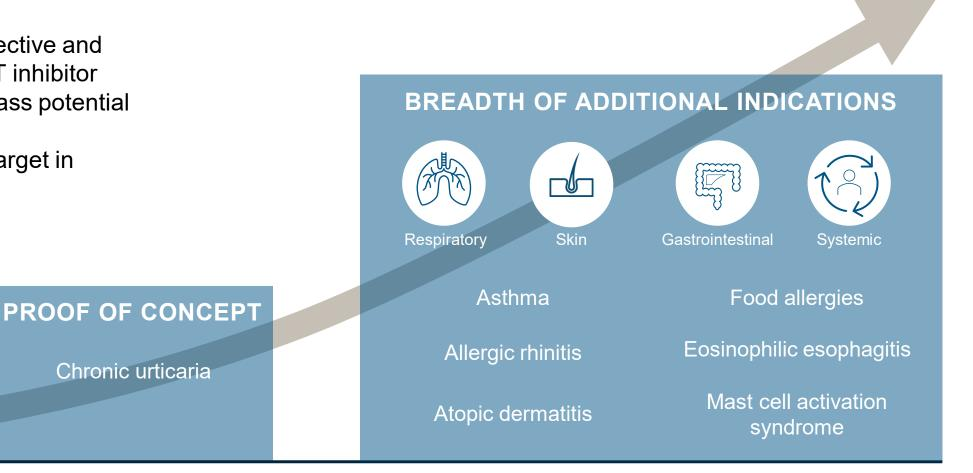
- BLU-808 was administered for 7 days at different specific doses in rats
- Mast cells were quantified by toluidine blue staining and showed a dose-dependent reduction
- In vivo data in mouse model of asthma also support dose-dependent response

### Potential to revolutionize the allergy/inflammation space with BLU-808

Chronic urticaria

BLU-808 is a highly selective and potent oral wild-type KIT inhibitor with first- and best-in-class potential

KIT is a well-validated target in chronic urticaria



Phase 1 healthy volunteer safety, pharmacokinetic and pharmacodynamic data represent key de-risking event



SAFETY

Healthy

volunteers

## Thank you!



